Moran

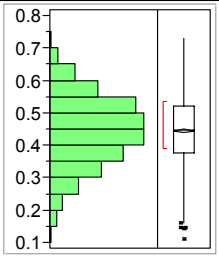

Quantiles

100.0%	maximum	0.72815
99.5%		0.68779
97.5%		0.63944
90.0%		0.58105
75.0%	quartile	0.52108
50.0%	median	0.44691
25.0%	quartile	0.37684
10.0%		0.30196
2.5%		0.21432
0.5%		0.15434
0.0%	minimum	0.10489

Moments

Mean	0.4444042
Std Dev	0.1071508
Std Err Mean	0.0033884
upper 95% Mean	0.4510535
lower 95% Mean	0.4377548
N	1000

Rho

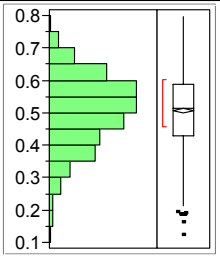

Quantiles

100.0%	maximum	0.79494
99.5%		0.74747
97.5%		0.69952
90.0%		0.63968
75.0%	quartile	0.58741
50.0%	median	0.51534
25.0%	quartile	0.42956
10.0%		0.36363
2.5%		0.26512
0.5%		0.18204
0.0%	minimum	0.11792

Moments

Mean	0.5056570
Std Dev	0.1108273
Std Err Mean	0.0035047
upper 95% Mean	0.5125345
lower 95% Mean	0.4987795
N	1000

Corr

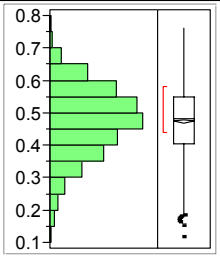

Quantiles

100.0%	maximum	0.75974
99.5%		0.70998
97.5%		0.66142
90.0%		0.60499
75.0%	quartile	0.54936
50.0%	median	0.48189
25.0%	quartile	0.40256
10.0%		0.33334
2.5%		0.23826
0.5%		0.17059
0.0%	minimum	0.11121

Moments

Mean	0.4733627
Std Dev	0.1061326
Std Err Mean	0.0033562
upper 95% Mean	0.4799489
lower 95% Mean	0.4667766
N	1000

DW

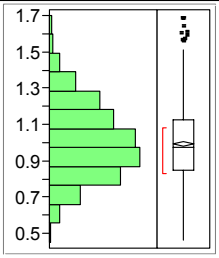

Quantiles

100.0%	maximum	1.6798
99.5%		1.5962
97.5%		1.4110
90.0%		1.2501
75.0%	quartile	1.1225
50.0%	median	0.9737
25.0%	quartile	0.8481
10.0%		0.7565
2.5%		0.6492
0.5%		0.5670
0.0%	minimum	0.4612

Moments

Mean	0.9904433
Std Dev	0.1944660
Std Err Mean	0.0061496
upper 95% Mean	1.0025111
lower 95% Mean	0.9783756
N	1000