

Boosting and Ensembles; Multi-class Classification and Ranking

Dan Roth danroth@seas.upenn.edu|http://www.cis.upenn.edu/~danroth/|461C, 3401 Walnut

Slides were created by Dan Roth (for CIS519/419 at Penn or CS446 at UIUC) or other authors who have made their ML slides available.



Where are we?

- Algorithms
 - DTs
 - Perceptron + Winnow
 - Gradient Descent
 - SVM
- Theory
 - Mistake Bound
 - PAC Learning
- We have a formal notion of "learnability"
 - We understand Generalization
 - How will your algorithm do on the next example?
 - How it depends on the hypothesis class (VC dim)
 - and other complexity parameters
- Algorithmic Implications of the theory?

Boosting

- Boosting is (today) a general learning paradigm for putting together a Strong Learner, given a collection (possibly infinite) of Weak Learners.
- The original Boosting Algorithm was proposed as an answer to a theoretical question in PAC learning. [The Strength of Weak Learnability; Schapire, 89]
- Consequently, Boosting has interesting theoretical implications, e.g., on the relations between PAC learnability and compression.
 - If a concept class is efficiently PAC learnable then it is efficiently PAC learnable by an algorithm whose required memory is bounded by a polynomial in *n*, size *c* and $\log(\frac{1}{c})$.
 - There is no concept class for which efficient PAC learnability requires that the entire sample be contained in memory at one time – there is always another algorithm that "forgets" most of the sample.

Boosting Notes

- However, the key contribution of Boosting has been practical, as a way to compose a good learner from many weak learners.
- It is a member of a family of Ensemble Algorithms, but has stronger guarantees than others.
- A Boosting demo is available at <u>http://cseweb.ucsd.edu/~yfreund/adaboost/</u>
- Example
- Theory of Boosting
 - Simple & insightful

Boosting Motivation

Example: "How May I Help You?"

[Gorin et al.]

- <u>goal</u>: automatically categorize type of call requested by phone customer (Collect, CallingCard, PersonToPerson, etc.)
 - yes I'd like to place a collect call long distance please (Collect)
 - operator I need to make a call but I need to bill it to my office (ThirdNumber)
 - yes I'd like to place a call on my master card please (CallingCard)
 - I just called a number in sioux city and I musta rang the wrong number because I got the wrong party and I would like to have that taken off of my bill (BillingCredit)

• observation:

rule

- <u>easy</u> to find "rules of thumb" that are "often" correct
 - e.g.: "IF 'card' occurs in utterance THEN predict 'CallingCard' "
- <u>hard</u> to find <u>single</u> highly accurate prediction

CIS 419/519 Fall'20

The Boosting Approach

– Algorithm

- Select a small subset of examples
- Derive a rough rule of thumb
- Examine 2nd set of examples
- Derive 2nd rule of thumb
- Repeat T times
- Combine the learned rules into a single hypothesis
- Questions:
 - How to choose subsets of examples to examine on each round?
 - How to combine all the rules of thumb into single prediction rule?
- Boosting
 - General method of converting rough rules of thumb into highly accurate prediction rule

Theoretical Motivation

- "Strong" PAC algorithm:
 - for any distribution
 - $\forall \delta, \varepsilon > 0$
 - Given polynomially many random examples
 - Finds hypothesis with *error* $\leq \varepsilon$ with *probability* $\geq (1 \delta)$
- "Weak" PAC algorithm
 - Same, but only for some $\varepsilon \leq \frac{1}{2} \Upsilon$
- [Kearns & Valiant '88]:
 - Does weak learnability imply strong learnability?
 - Anecdote: the importance of the distribution free assumption
 - It does not hold if PAC is restricted to only the uniform distribution, say

History

- [Schapire '89]:
 - First provable boosting algorithm
 - Call weak learner three times on three modified distributions
 - Get slight boost in accuracy
 - apply recursively
- [Freund '90]:
 - "Optimal" algorithm that "boosts by majority"
- [Drucker, Schapire & Simard '92]:
 - First experiments using boosting
 - Limited by practical drawbacks
- [Freund & Schapire '95]:
 - Introduced "AdaBoost" algorithm
 - Strong practical advantages over previous boosting algorithms
- AdaBoost was followed by a huge number of papers and practical applications

Some lessons for Ph.D. students

A Formal View of Boosting

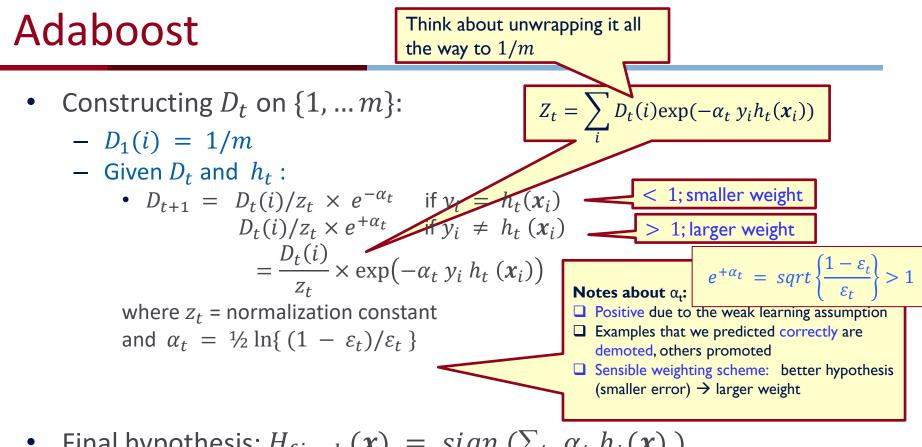
- Given training set $(x_1, y_1), \dots (x_m, y_m)$
- $y_i \in \{-1, +1\}$ is the correct label of instance $x_i \in X$
- For t = 1, ..., T
 - Construct a distribution D_t on $\{1, \dots m\}$
 - Find weak hypothesis ("rule of thumb")

 $h_t: X \to \{-1, +1\}$

with small error ε_t on D_t:

 $\varepsilon_t = \Pr_D[h_t(\mathbf{x}_i) \neq y_i]$

• Output: final hypothesis H_{final}

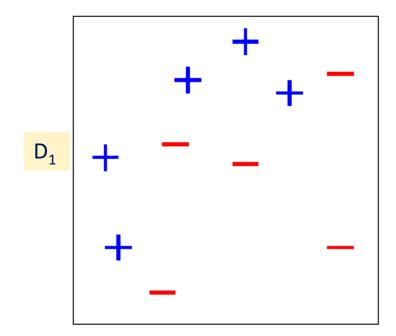


• Final hypothesis: $H_{final}(\mathbf{x}) = sign(\sum_t \alpha_t h_t(\mathbf{x}))$

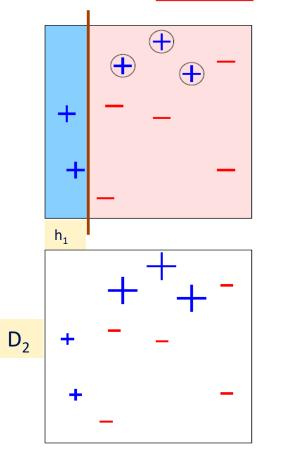
- Remember that all the lectures are available on the website before the class
 - Go over it and be prepared
 - A new set of written notes will accompany most lectures, with some more details, examples and, (when relevant) some code.
- HW 3: Due on 11/16/20
 - You cannot solve all the problems yet.
 - Less time consuming; no programming
- Cheating
 - Several problems in HW1 and HW2

Projects

- CIS 519 students need to do a team project: Read the project descriptions
 - Teams will be of size 2-4
 - We will help grouping if needed
- There will be 3 projects.
 - Natural Language Processing (Text)
 - Computer Vision (Images)
 - Speech (Audio)
- In all cases, we will give you datasets and initial ideas
 - The problem will be multiclass classification problems
 - You will get annotated data only for some of the labels, but will also have to predict other labels
 - O-zero shot learning; few-shot learning; transfer learning
- A detailed note will come out today.
- <u>Timeline:</u>
 - 11/11 Choose a project and team up
 - 11/23 Initial proposal describing what your team plans to do
 - 12/2 Progress report
 - 12/15-20 (TBD) Final paper + short video
- Try to make it interesting!

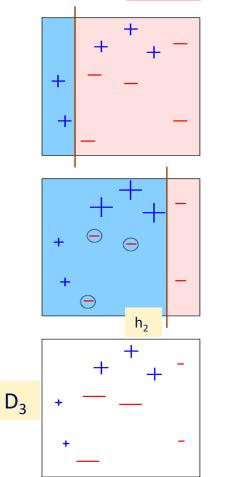


Round 1



$$\begin{aligned} \varepsilon_1 &= 0.3\\ \alpha_1 &= 0.42 \end{aligned}$$

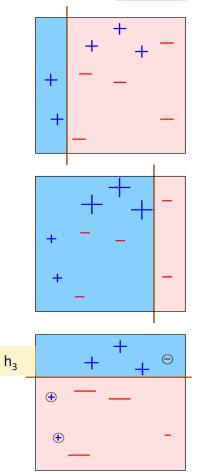
Round 2



$$\begin{aligned} \varepsilon_2 &= 0.21 \\ \alpha_2 &= 0.65 \end{aligned}$$

CIS 419/519 Fall'20

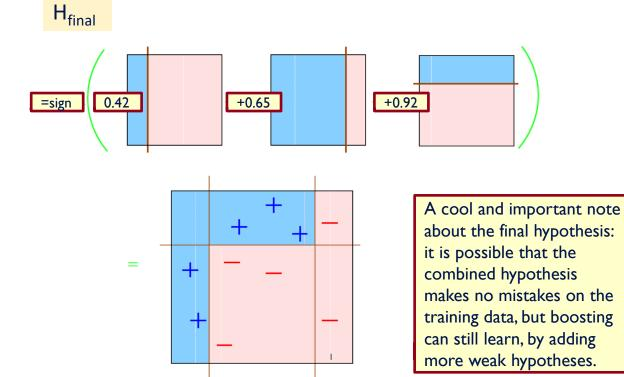
Round 3



$$\varepsilon_3 = 0.14$$
$$\alpha_3 = 0.92$$

CIS 419/519 Fall'20

Final Hypothesis



Analyzing Adaboost

• <u>Theorem</u> : • run AdaBoost • let $\epsilon_t = 1/2 - \gamma_t$ • then	I.Why is the theorem stated in terms of minimizing training error? Is that what we want?2.What does the bound mean?
training error $(H_{\text{final}}) \leq \prod_{t} \left[2\sqrt{\epsilon_t(1-\epsilon_t)} \right]$	
$= \prod_t \sqrt{1 - 4\gamma_t^2} \\ \leq \exp\left(-2\sum_t \gamma_t^2\right)$	
 so: if ∀t: γt ≥ γ > 0 then training error(H_{final}) ≤ e^{-2γ²T} adaptive: does not need to know γ or T a priori 	
• can exploit $\gamma_t \gg \gamma$	18

CIS 419/519 Fall'20

What does training error < exp{-2\gamma^2 T} mean? (here: \gamma--small constant; T number of boosting rounds)

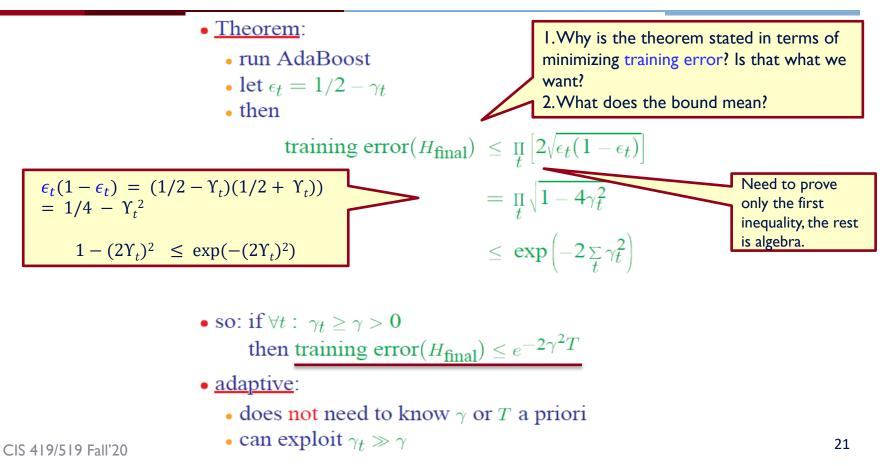


Start the presentation to see live content. For screen share software, share the entire screen. Get help at pollev.com/app

Why is the Theorem stated in terms of training error? What guarantees do we really want? [we want guarantees on error; but.....]



Analyzing Adaboost



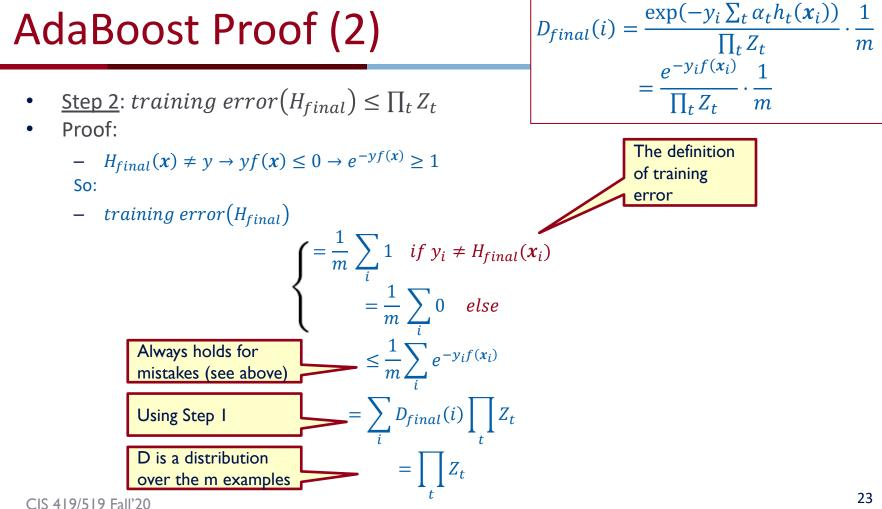
AdaBoost Proof (1)

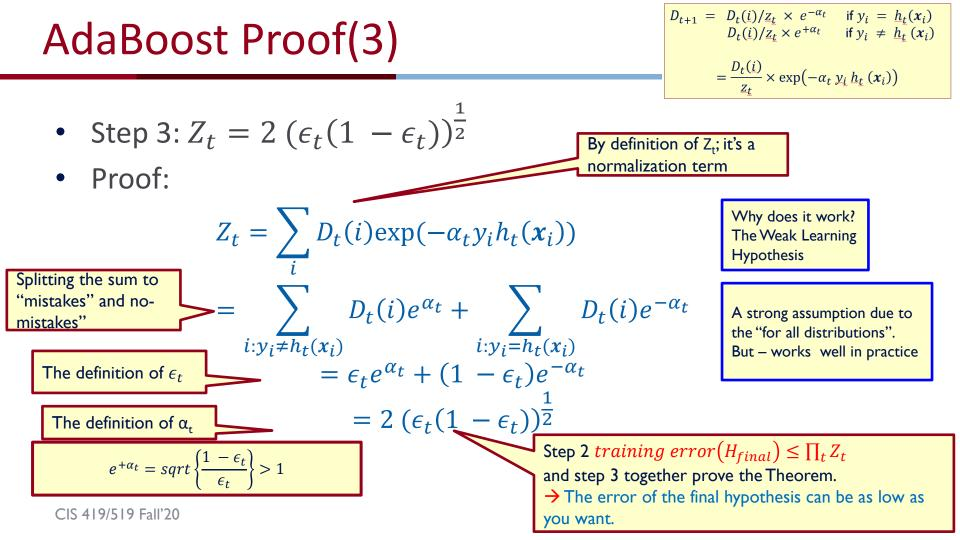
$$D_{t+1} = \frac{D_t(\underline{i})/\underline{z}_t \times e^{-\alpha_t}}{D_t(\underline{i})/\underline{z}_t \times e^{+\alpha_t}} \quad \text{if } y_i = \underline{h}_t(x_i)$$
$$= \frac{D_t(\underline{i})}{\underline{z}_t} \times \exp(-\alpha_t \, \underline{y}_{\underline{i}} \, \underline{h}_t(x_i))$$

• Let
$$f(\mathbf{x}) = \sum_t \alpha_t h_t(\mathbf{x}) \rightarrow H_{final}(\mathbf{x}) = sign(f(\mathbf{x}))$$

• Step 1: the final weight of an example (via unwrapping recursion)

The final "weight" of
the i-th example
$$D_{final}(i) = \frac{\exp(-y_i \sum_t \alpha_t h_t(\boldsymbol{x}_i))}{\prod_t Z_t} \cdot \frac{1}{m}$$
$$= \frac{e^{-y_i f(\boldsymbol{x}_i)}}{\prod_t Z_t} \cdot \frac{1}{m}$$





Summary of Ensemble Methods

- Boosting
- Bagging
- Random Forests

Boosting

- Initialization:
 - Weigh all training samples equally
- Iteration Step:
 - Train model on (weighted) train set
 - Choose your favorite hypothesis space & learning algorithm
 - Compute error of model on train set
 - Update the distribution:
 - Increase/decrease weights on training cases model gets wrong/correct.
- Typically requires 100's to 1000's of iterations
- Return final model:
 - Carefully weighted prediction of each model

Boosting: Different Perspectives

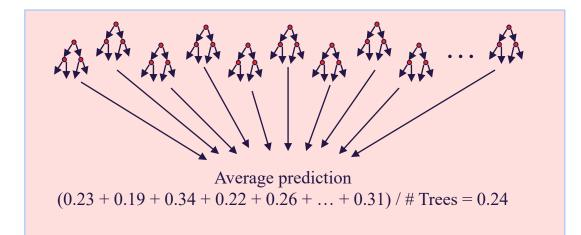
- Boosting is a maximum-margin method (Schapire et al. 1998, Rosset et al. 2004)
 - Trades lower margin on easy cases for higher margin on harder cases
- Boosting is an additive logistic regression model (Friedman, Hastie and Tibshirani 2000)
 - Tries to fit the logit of the true conditional probabilities
- Boosting is an equalizer (Breiman 1998) (Friedman, Hastie, Tibshirani 2000)
 - Weighted proportion of times example is misclassified by base learners tends to be the same for all training cases
- Boosting is a linear classifier, over an incrementally acquired "feature space".

Bagging

- Bagging predictors is a method for generating multiple versions of a predictor and using these to get an aggregated predictor.
 - The aggregation averages over the versions when predicting a numerical outcome and does a plurality vote when predicting a class.
- The multiple versions are formed by making bootstrap replicates of the learning set and using these as new learning sets.
 - That is, use samples of the data, with repetition
- Tests on real and simulated data sets using classification and regression trees and subset selection in linear regression show that bagging can give substantial gains in accuracy.
- The vital element is the instability of the prediction method. If perturbing the learning set can cause significant changes in the predictor constructed, then bagging can improve accuracy.

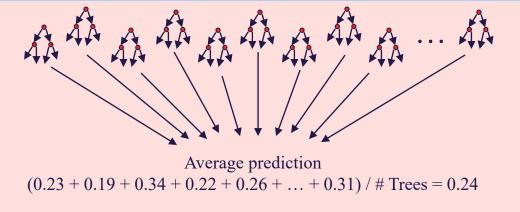
Example: Bagged Decision Trees

- Draw 100 bootstrap samples of data
- Train trees on each sample $\rightarrow 100$ trees
- Average prediction of trees on out-of-bag samples



Random Forests (Bagged Trees++)

- Draw 1000 + bootstrap samples of data
- Draw sample of available attributes at each split
- Train trees on each sample/attribute set $\rightarrow 1000 + \text{trees}$
- Average prediction of trees on out-of-bag samples



So Far: Classification

- So far, we focused on Binary Classification
- For linear models:
 - Perceptron, Winnow, SVM, GD, SGD
- The prediction is simple:
 - Given an example *x*,
 - Prediction = $sgn(w^T x)$
 - Where w is the learned model
- The output is a single bit

Multi-Categorical Output Tasks

$\implies \text{Multi-class Classification } (y \in \{1, \dots, K\})$

- character recognition ('6')
- document classification ('homepage')
- Multi-label Classification ($y \subseteq \{1, ..., K\}$)
 - document classification ('(homepage,facultypage)')
- Category Ranking $(y \in \pi(K))$
 - user preference ('(love > like > hate)')
 - document classification ('hompage > facultypage > sports')
- Hierarchical Classification $(y \subseteq \{1, ..., K\})$
 - cohere with class hierarchy
 - place document into index where 'soccer' is-a 'sport'

Setting

– Learning:

- Given a data set $D = \{(x_i, y_i)\}_1^m$
- Where $x_i \in \mathbb{R}^n$, $y_i \in \{1, 2, ..., k\}$.
- Prediction (inference):
 - Given an example *x*, and a learned function (model),
 - Output a single class labels y.

You know how to train a binary classifier, say, an SVM. Now you have a 3-labels classification problem. What would you do?



Binary to Multiclass

- Most schemes for multiclass classification work by reducing the problem to that of binary classification.
- There are multiple ways to decompose the multiclass prediction into multiple binary decisions
 - ✓ − One-vs-all
 - 🖌 All-vs-all
 - Error correcting codes
- We will then talk about a more general scheme:
 - Constraint Classification
- It can be used to model other non-binary classification schemes and leads to Structured Prediction.

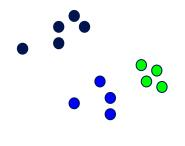
One-Vs-All

- Assumption: Each class can be separated from all the rest using a binary classifier in the hypothesis space.
- Learning: Decomposed to learning k independent binary classifiers, one for each class label.
- Learning:
 - Let D be the set of training examples.
 - \forall label *l*, construct a binary classification problem as follows:
 - Positive examples: Elements of *D* with label *l*
 - Negative examples: All other elements of D
 - This is a binary learning problem that we can solve, producing k binary classifiers $v_1, v_2, \dots v_k$
- Decision: Winner Takes All (WTA):

 $- f(x) = argmax_i \boldsymbol{v}_i^T \boldsymbol{x}$

Solving MultiClass with 1 vs All learning

- MultiClass classifier
 - Function $f: \mathbb{R}^n \rightarrow \{1, 2, 3, \dots, k\}$
- Decompose into binary problems



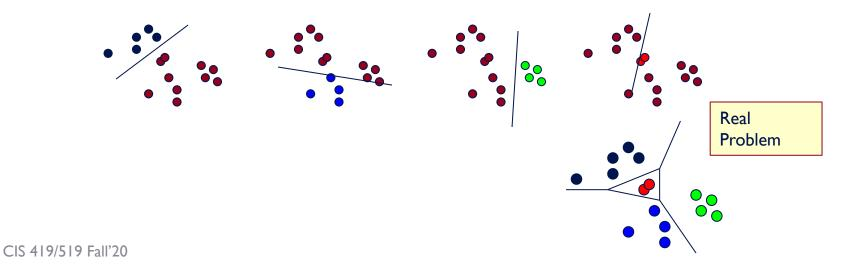


- Not always possible to learn
- No theoretical justification
 - Also: need to make sure the range of all classifiers is the same (for the argmax)
- Note: in high dimensional spaces, it's likely that things are separable

Learning via One-Versus-All (OvA) Assumption

- Find $v_r, v_b, v_a, v_v \in \mathbb{R}^n$ such that
 - $v_{r} \cdot x > 0 \quad iff \ y = red \\ v_{b} \cdot x > 0 \quad iff \ y = blue \\ v_{g} \cdot x > 0 \quad iff \ y = green \\ v_{y} \cdot x > 0 \quad iff \ y = yellow \\ \checkmark$
- Classification: $f(x) = argmax_i v_i x$

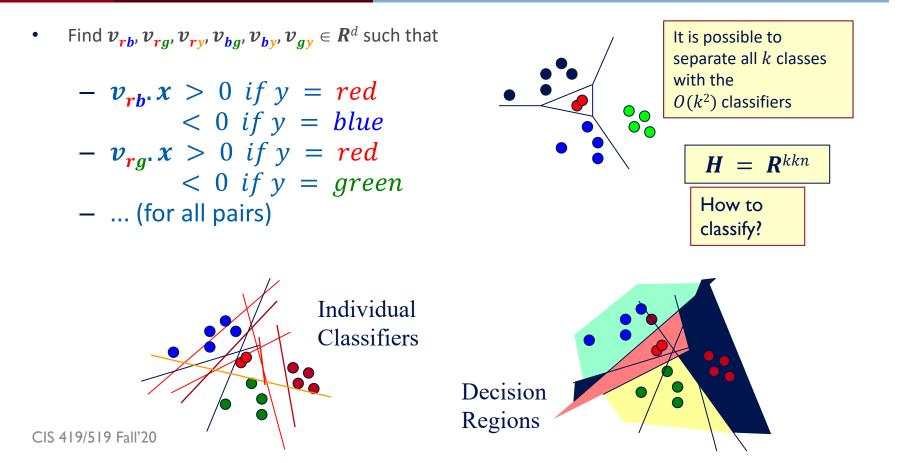
$$\boldsymbol{H} = \boldsymbol{R}^{nk}$$




All-Vs-All

- Assumption: There is a separation between every pair of classes using a binary classifier in the hypothesis space.
- Learning: Decomposed to learning $[k \ choose \ 2] \sim k^2$ independent binary classifiers, one corresponding to each pair of class labels. For the pair (i, j):
 - Positive example: all examples with label *i*
 - Negative examples: all examples with label *j*
- Decision: More involved, since output of binary classifier may not cohere. Each label gets k 1 votes.
- Decision Options:
 - Majority: classify example **x** to take label *i* if *i* wins on **x** more often than j (j = 1, ..., k)
 - A tournament: start with $\frac{n}{2}$ pairs; continue with winners.

Learning via All-Verses-All (AvA) Assumption



Classifying with AvA



All are post-learning and might cause weird stuff

CIS 419/519 Fall'20

One-vs-All vs. All vs. All

- Assume m examples, *k* class labels.
 - For simplicity, say, $\frac{m}{k}$ in each.
- One vs. All:
 - Classifier $f_i: \frac{m}{k}$ (+) and $\frac{(k-1)m}{k}$ (-)
 - Decision:
 - Evaluate k linear classifiers and do Winner Takes All (WTA):

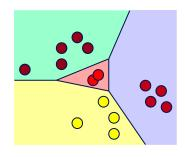
$$f(\mathbf{x}) = argmax_i f_i(\mathbf{x}) = argmax_i \mathbf{v}_i^T \mathbf{x}$$

- All vs. All:
 - Classifier $f_{ij}: \frac{m}{k}$ (+) and $\frac{m}{k}$ (-)
 - More expressivity, but less examples to learn from.
 - Decision:
 - Evaluate k^2 linear classifiers; decision sometimes unstable.
- What type of learning methods would prefer All vs. All (efficiency-wise)?

(Think about Dual/Primal)

Problems with Decompositions

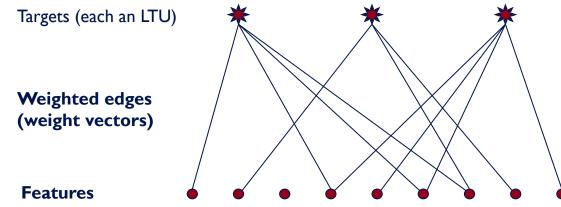
- Learning optimizes over local metrics
 - Does not guarantee good global performance
 - We don't care about the performance of the local classifiers
- Poor decomposition \Rightarrow poor performance
 - Difficult local problems
 - Irrelevant local problems
- Especially true for Error Correcting Output Codes
 - Another (class of) decomposition
 - Difficulty: how to make sure that the resulting problems are separable.
- Efficiency: e.g., All vs. All vs. One vs. All
- Former has advantage when working with the dual space.
- Nevertheless, the most dominant approach in applications is One Vs. All.
- Not clear how to generalize it well to problems with a very large # of labels.

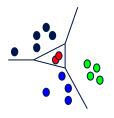


CIS 419/519 Fall'20

1 Vs All: Learning Architecture

- *k* label nodes; *n* input features, *nk* weights.
- Evaluation: Winner Take All
- Training: Each set of *n* weights, corresponding to the *i*-th label, is trained
 - Independently, given its performance on example x, and
 - Independently of the performance of label j on x.
- Hence: Local learning; only the final decision is global, (Winner Takes All (WTA)).
- However, this architecture allows multiple learning algorithms, including those the are "global"
 - e.g., see the implementation in the SNoW/LbJava Multi-class Classifier



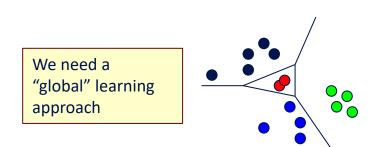


Another View on Binary Classification

- Rather than a single binary variable at the output
- Represent 2 weights per feature;
 - Decision: using the "effective weight", the difference between w^+ and w^-
 - This is equivalent to the Winner take all decision
 - Learning: In principle, it is possible to use the 1-vs-all rule and update each set of n weights separately, but we suggest a "balanced" Update rule that takes into account how both sets of n weights predict on example x

If
$$[(\mathbf{w}^+ - \mathbf{w}^-) \cdot \mathbf{x} \ge \theta] \neq y$$
, $\mathbf{w}_i^+ \leftarrow \mathbf{w}_i^+ r^{yx_i}$, $\mathbf{w}_i^- \leftarrow \mathbf{w}_i^- r^{-yx_i}$

Can this be generalized to the case of k labels, k > 2?



Positive ¥

W

Negative

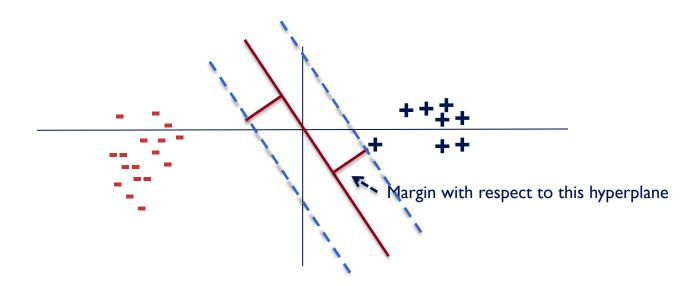
w

Where are we?

- Introduction
- Combining binary classifiers
 - One-vs-all 🖌
 - All-vs-all 🖌
 - Error correcting codes
- Training a single (global) classifier
 - − Multiclass SVM ✓
 - Constraint classification

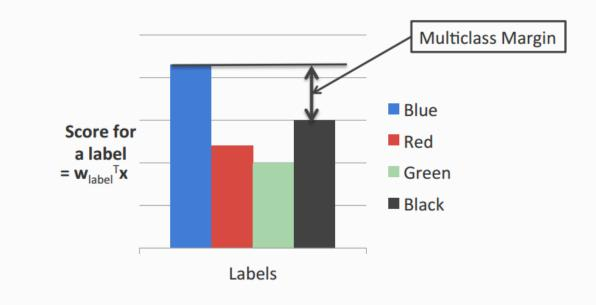
Recall: Margin for binary classifiers

• The margin of a hyperplane for a dataset is the distance between the hyperplane and the data point nearest to it.



Multiclass Margin

Defined as the score difference between the highest scoring label and the second one



Multiclass SVM (Intuition)

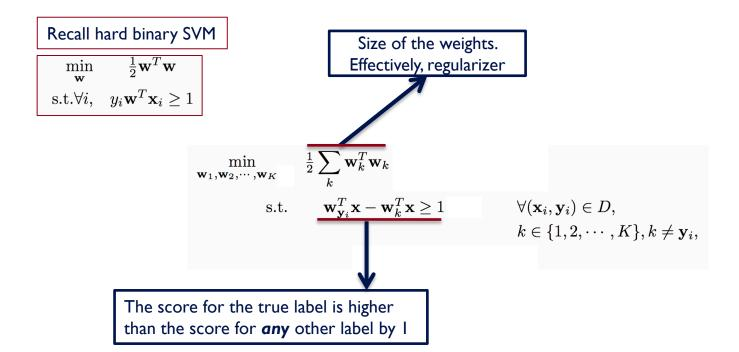
- Recall: Binary SVM
 - Maximize margin
 - Equivalently,

Minimize norm of weight vector, while keeping the closest points to the hyperplane with a score ± 1

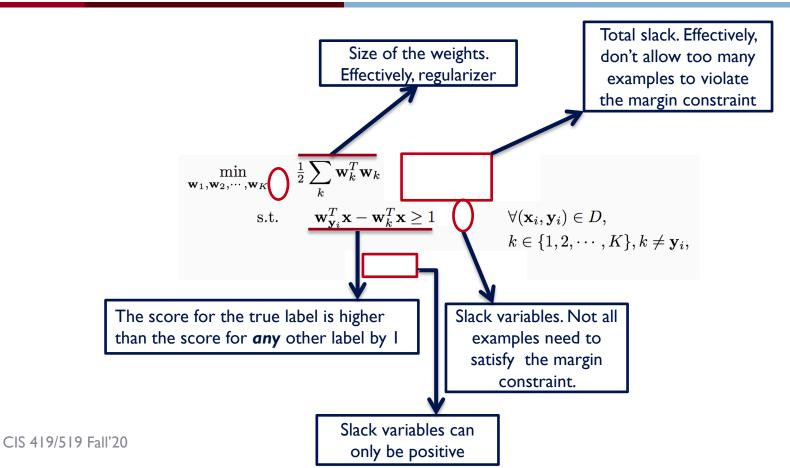
- Multiclass SVM
 - Each label has a different weight vector (like one-vs-all)
 - But, weight vectors are not learned independently
 - Maximize multiclass margin
 - Equivalently,

Minimize total norm of the weight vectors while making sure that the true label scores at least 1 more than the second best one.

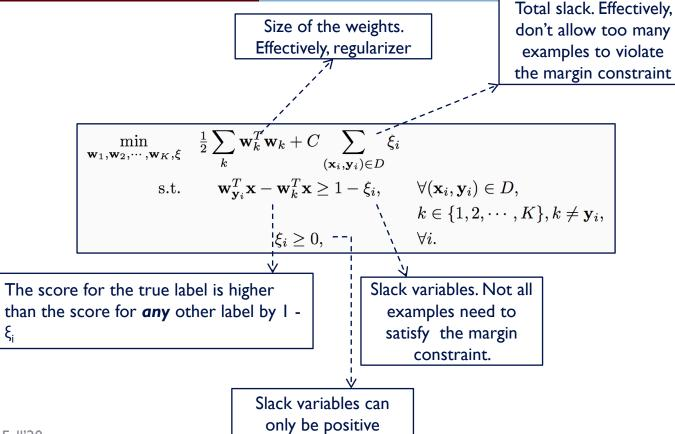
Multiclass SVM in the separable case



Multiclass SVM: General case



Multiclass SVM: General case



Multiclass SVM

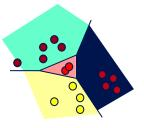
- Generalizes binary SVM algorithm
 - If we have only two classes, this reduces to the binary (up to scale)
- Comes with similar generalization guarantees as the binary SVM
- Can be trained using different optimization methods
 - Stochastic sub-gradient descent can be generalized
 - Try as exercise

Multiclass SVM: Summary

- Training:
 - Optimize the "global" SVM objective
- Prediction:
 - Winner takes all
 - $argmax_i \boldsymbol{w}_i^T \boldsymbol{x}$
- With K labels and inputs in \mathbb{R}^n , we have nK weights in all
 - Same as one-vs-all
- Why does it work?
 - Why is this the "right" definition of multiclass margin?
- A theoretical justification, along with extensions to other algorithms beyond SVM is given by "Constraint Classification"

Skip the rest of the notes

- Applies also to multi-label problems, ranking problems, etc.
- [Zimak et al. NeurIPS 2003]



Constraint Classification

- The examples we give the learner are pairs $(x, y), y \in \{1, \dots k\}$
- The "black box learner" (1 vs. all) we described might be thought of as a function of x only but, actually, we
 made use of the labels y
- How is **y** being used?
 - y decides what to do with the example x; that is, which of the k classifiers should take the example as a positive example (making it a negative to all the others).
- How do we predict?
 - Let: $f_y(\mathbf{x}) = \mathbf{w}_y^T \mathbf{x}$
 - Then, we predict using: $y^* = argmax_{y=1,\dots,k} f_y(x)$
- Equivalently, we can say that we predict as follows:
 - Predict y iff $\forall y' \in \{1, \dots, k\}, y' \neq y \quad (\boldsymbol{w}_y^T \boldsymbol{w}_{y'}^T) x \geq 0 \quad (**)$
- So far, we did not say how we learn the k weight vectors \mathbf{w}_{y} (y = 1, ..., k)
 - Can we train in a way that better fits the way we predict?
 - What does it mean?

Is it better in any well defined way?

Linear Separability for Multiclass

- We are learning k n-dimensional weight vectors, so we can concatenate the k weight vectors into - $w = (w_1, w_2, ..., w_k) \in \mathbb{R}^{nk}$ Notice: This is just a representational trick.
- Key Construction: (Kesler Construction; Zimak's Constraint Classification)
 - We will represent each example (x, y), as an nk-dimensional vector, x_y , with x embedded in the y-th part of it (y = 1, 2, ..., k) and the other coordinates are 0.

E.g.,
$$x_y = (0, x, 0, 0) \in \mathbb{R}^{kn}$$
 (here $k = 4, y = 2$)

 $\forall v' \in \{1, \dots, k\}, v' \neq v$

• Now we can understand the *n*-dimensional decision rule:

• Predict *y* iff

$$\left(\boldsymbol{w}_{y}^{T}-\boldsymbol{w}_{y'}^{T}\right)\cdot \boldsymbol{x} \geq 0 \quad (**)$$

• Equivalently, in the *nk*-dimensional space

• Predict y iff $\forall y' \in \{1, ..., k\}, y' \neq y$ $w^T (x_y - x_{y'}) \equiv w^T x_{yy'} \geq 0$ We showed: if pairs of labels are separable (a reasonable assumption) than in some higher dimensional space, the problem is linearly separable.

We did not say how to learn the weight

vectors.

- Conclusion: The set $(x_{yy'}, +) \equiv (x_y x_{y'}, +)$ is linearly separable from the set $(-x_{yy'}, -)$ using the linear separator $w \in \mathbb{R}^{kn}$,
 - <u>We solved</u> the voroni diagram challenge.

CIS 419/519 Fall'20

Constraint Classification

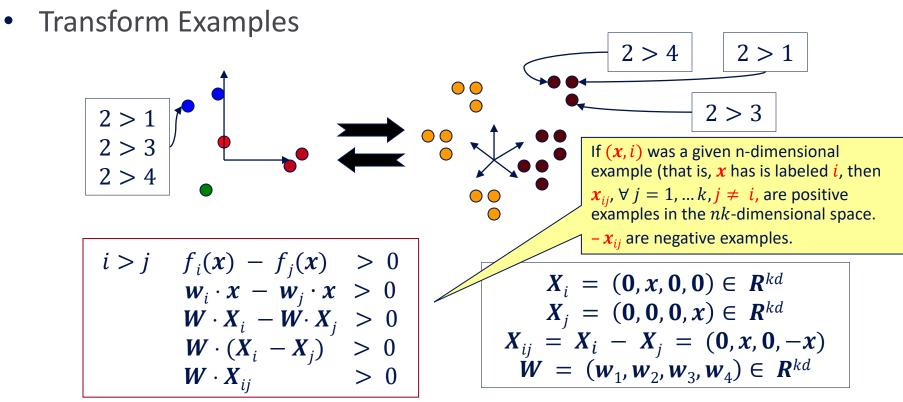
- Training:
 - We first explain via Kesler's construction; then show we don't need it
 - Given a data set {(x, y)}, (m examples) with x ∈ Rⁿ, y ∈ {1,2, ... k}
 create a binary classification task (in R^{kn}):

$$(\mathbf{x}_y - \mathbf{x}_{y'}, +), (\mathbf{x}_y' - \mathbf{x}_y, -), \text{ for all } y' \neq y \ [2m(k-1) \text{ examples}]$$

Here $\mathbf{x}_y \in \mathbf{R}^{kn}$

- Use your favorite linear learning algorithm to train a binary classifier.
- Prediction:
 - Given an nk dimensional weight vector w and a new example x, predict:
 argmax_y w^T x_y

Details: Kesler Construction & Multi-Class Separability

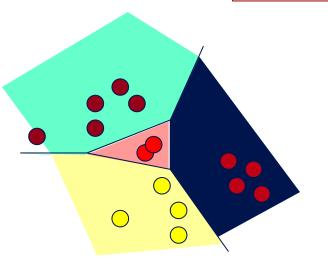


Kesler's Construction (1)

- $y = argmax_{i=(r,b,g,y)} \mathbf{w}_i \mathbf{x}$ - $\mathbf{w}_i, \mathbf{x} \in \mathbf{R}^n$
- Find $w_r, w_b, w_g, w_y \in \mathbb{R}^n$ such that

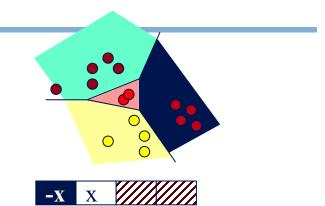
$$\boldsymbol{H} = \boldsymbol{R}^{kn}$$

- $-w_{r'}x > w_{b'}x$
- $-w_r x > w_g x$
- $-w_{r'}x > w_{y'}x$



Kesler's Construction (2)

- Let $w = (w_r, w_b, w_g, w_y) \in \mathbb{R}^{kn}$
- Let **0**^{*n*}, be the n-dim zero vector





•
$$w_{\mathbf{r}} \cdot \mathbf{x} > w_{\mathbf{b}} \cdot \mathbf{x} \Leftrightarrow w.(x, -x, \mathbf{0}^n, \mathbf{0}^n) > 0 \Leftrightarrow w.(-x, x, \mathbf{0}^n, \mathbf{0}^n) < 0$$

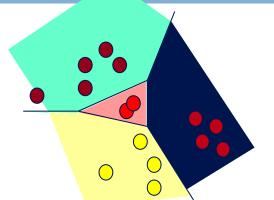
• $w_{\mathbf{r}} \cdot \mathbf{x} > w_{\mathbf{g}} \cdot \mathbf{x} \Leftrightarrow w.(x, \mathbf{0}^n, -x, \mathbf{0}^n) > 0 \Leftrightarrow w.(-x, \mathbf{0}^n, x, \mathbf{0}^n) < 0$
• $w_{\mathbf{r}} \cdot \mathbf{x} > w_{\mathbf{y}} \cdot \mathbf{x} \Leftrightarrow w.(x, \mathbf{0}^n, \mathbf{0}^n, -x) > 0 \Leftrightarrow w.(-x, \mathbf{0}^n, \mathbf{0}^n, x) < 0$

Kesler's Construction (3)

- Let $- w = (w_1, \dots, w_k) \in \mathbb{R}^n \times \dots \times \mathbb{R}^n = \mathbb{R}^{kn}$ $- x_{ii} = (\mathbf{0}^{(i-1)n}, x, \mathbf{0}^{(k-i)n}) - (\mathbf{0}^{(j-1)n}, -x, \mathbf{0}^{(k-j)n}) \in \mathbf{R}^{kn}$ • Given $(x, y) \in \mathbb{R}^n \times \{1, \dots, k\}$ - For all $j \neq y$ (all other labels) • Add to $P^+(x, y), (x_{vi}, 1)$ • Add to $P^{-}(x, y), (-x_{yi}, -1)$
- $P^+(x, y)$ has k 1 positive examples ($\in R^{kn}$)
- $P^{-}(x, y)$ has k 1 negative examples ($\in \mathbb{R}^{kn}$)

Learning via Kesler's Construction

- Given $(\mathbf{x}_1, y_1), \dots, (\mathbf{x}_N, y_N) \in \mathbf{R}^n \times \{1, \dots, k\}$
- Create
 - $P^+ = \cup P^+(\mathbf{x}_i, y_i)$
 - $P^- = \cup P^-(\mathbf{x}_i, y_i)$
- Find $w = (w_1, ..., w_k) \in \mathbb{R}^{kn}$, such that - w.x separates \mathbb{P}^+ from \mathbb{P}^-



- One can use any algorithm in this space: Perceptron, Winnow, SVM, etc.
- To understand how to update the weight vector in the *n*-dimensional space, we note that

$$\mathbf{w}^T \mathbf{x}_{yy'} \geq 0$$
 (in the *nk*-dimensional space)

• is equivalent to:

$$(\mathbf{w}_{y}^{T} - \mathbf{w}_{y'}^{T}) \mathbf{x} \ge 0$$
 (in the *n*-dimensional space)

Perceptron in Kesler Construction

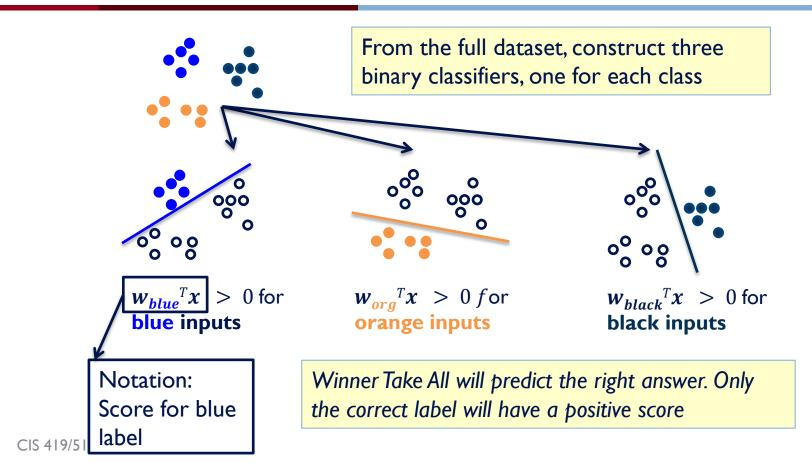
- A perceptron update rule applied in the <u>*nk*-dimensional space</u> due to a mistake in $\mathbf{w}^T \mathbf{x}_{ij} \ge 0$
- Or, equivalently to $(\mathbf{w}_i^T \mathbf{w}_j^T)\mathbf{x} \ge 0$ (in the *n*-dimensional space)
- Implies the following update:
- Given example (\mathbf{x}, i) (example $\mathbf{x} \in \mathbf{R}^n$, labeled i)
 - $\quad \forall \ (i,j), i,j \ = \ 1, \dots k, \ i \ \neq j \qquad (***)$
 - If $(\boldsymbol{w}_i^T \boldsymbol{w}_j^T) \boldsymbol{x} < 0$ (mistaken prediction; equivalent to $\boldsymbol{w}^T \boldsymbol{x}_{ij} < 0$)
 - $w_i \leftarrow w_i + x$ (promotion) and $w_j \leftarrow w_j x$ (demotion)
- Note that this is a generalization of balanced Winnow rule.
- Note that we promote w_i and demote k-1 weight vectors w_j

Conservative update

- The general scheme suggests:
- Given example (x, i) (example $x \in \mathbb{R}^n$, labeled i)
 - $\forall (i,j), i, j = 1, ..., k, i \neq j$ (***)
 - If $(w_i^T w_j^T) x < 0$ (mistaken prediction; equivalent to $w^T x_{ij} < 0$)
 - $w_i \leftarrow w_i + x$ (promotion) and $w_j \leftarrow w_j x$ (demotion)
- Promote w_i and demote k 1 weight vectors w_j
- A conservative update: (SNoW and LBJava's implementation):
 - In case of a mistake: only the weights corresponding to the target node *i* and that closest node *j* are updated.
 - Let: $j^* = argmax_{j=1,...,k} w_j^T x$ (highest activation among competing labels)
 - If $(w_i^T w_{j^*}^T) x < 0$ (mistaken prediction)
 - $w_i \leftarrow w_i + x$ (promotion) and $w_{j^*} \leftarrow w_{j^*} x$ (demotion)
 - Other weight vectors are not being updated.

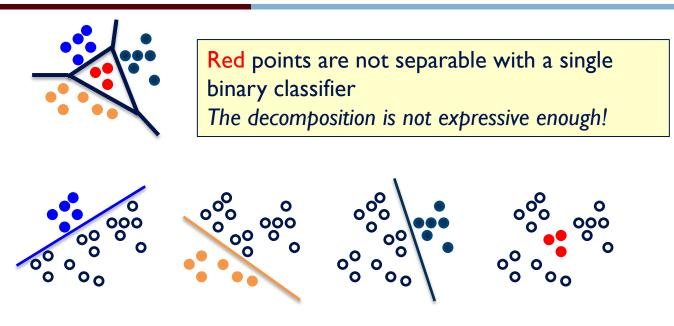
Multiclass Classification Summary 1:

Multiclass Classification



Multiclass Classification Summary 2:

One-vs-all may not always work



 $w_{blue}^{T}x > 0$ for $w_{org}^{T}x > 0$ for w_{black}^{T} blue inputs orange inputs black

 $w_{black}^{T}x > 0$ for ??? black inputs

Summary 3:

- Local Learning: One-vs-all classification
- Easy to learn
 - Use any binary classifier learning algorithm
- Potential Problems
 - Calibration issues
 - We are comparing scores produced by *K* classifiers trained independently. No reason for the scores to be in the same numerical range!
 - Train vs. Train
 - Does not account for how the final predictor will be used
 - Does not optimize any <u>global</u> measure of correctness
 - Yet, works fairly well
 - In most cases, especially in high dimensional problems (everything is already linearly separable).

Summary 4:

- Global Multiclass Approach [Constraint Classification, Har-Peled et. al '02]
 - Create K classifiers: $\mathbf{w}_1, \mathbf{w}_2, \dots, \mathbf{w}_K$;
 - Predict with WTA: $argmax_i \boldsymbol{w}_i^T \boldsymbol{x}$
 - But, train differently:
 - For examples with label *i*, we want $w_i^T x > w_j^T x$ for all *j*
- Training: For each training example (x_i, y_i) :

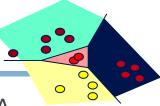
$$\hat{y} \leftarrow \arg \max_{j} \boldsymbol{w}_{j}^{T} \phi(\boldsymbol{x}_{i}, y_{i})$$
if $\hat{y} \neq y_{i}$

$$\boldsymbol{w}_{y_{i}} \leftarrow \boldsymbol{w}_{y_{i}} + \eta \boldsymbol{x}_{i} \quad \text{(promote)}$$

$$\boldsymbol{\eta}: \text{learning rate}$$

$$\boldsymbol{w}_{\hat{y}} \leftarrow \boldsymbol{w}_{\hat{y}} - \eta \boldsymbol{x}_{i} \quad \text{(demote)}$$

Significance



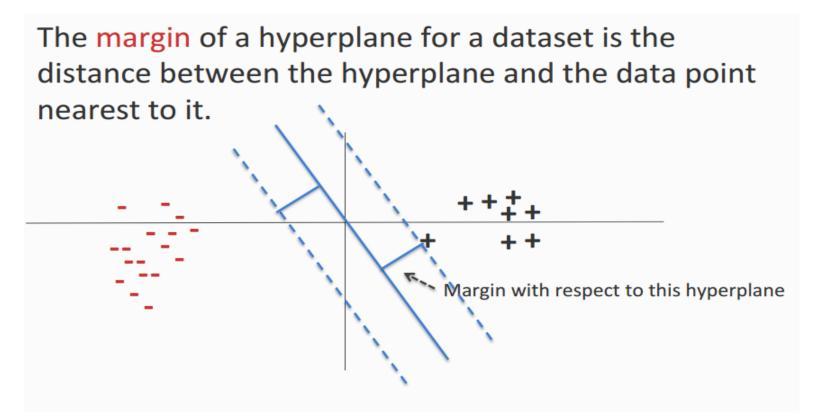
- The hypothesis learned above is more expressive than when the OvA assumption is used.
- Any <u>linear learning algorithm</u> can be used, and algorithmic-specific properties are maintained (e.g., attribute efficiency if using winnow.)
- E.g., the multiclass support vector machine can be implemented by learning a hyperplane to separate P(S) with maximal margin.
- As a byproduct of the linear separability observation, we get a natural notion of a margin in the multi-class case, inherited from the binary separability in the *nk*-dimensional space.
 - Given example $\mathbf{x}_{ij} \in \mathbf{R}^{nk}$,

$$margin(\mathbf{x}_{ij}, \mathbf{w}) = \min_{ij} \mathbf{w}^T \mathbf{x}_{ij}$$

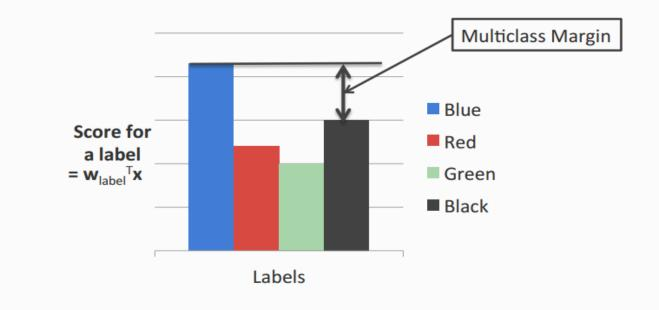
- Consequently, given $\mathbf{x} \in \mathbf{R}^n$, labeled *i*

$$margin(\mathbf{x}, \mathbf{w}) = \min_{i} (\mathbf{w}_{i}^{T} - \mathbf{w}_{j}^{T})\mathbf{x}$$

Margin



Defined as the score difference between the highest scoring label and the second one



Constraint Classification

- The scheme presented can be generalized to provide a uniform view for multiple types of problems: multi-class, multi-label, category-ranking
- Reduces learning to a single binary learning task
- Captures theoretical properties of binary algorithm
- Experimentally verified
- Naturally extends Perceptron, SVM, etc...
- It is called "constraint classification" since it does it all by representing labels as a set of constraints or preferences among output labels.

Multi-category to Constraint Classification

- The unified formulation is clear from the following examples:
- Multiclass
 - $(x, A) \qquad \Rightarrow ($
 - $\Rightarrow (x, (A > B, A > C, A > D))$

- Multilabel
 - $(x, (A, B)) \implies (x, ((A > C, A > D, B > C, B > D)))$
- Label Ranking
 - $(x, (5 > 4 > 3 > 2 > 1)) \implies (x, ((5 > 4, 4 > 3, 3 > 2, 2 > 1)))$
- In all cases, we have examples (x, y) with $y \in S_k$
- Where S_k : partial order over class labels $\{1, ..., k\}$
 - defines "preference" relation (>) for class labeling
- Consequently, the Constraint Classifier is: $h: X \rightarrow S_k$
 - -h(x) is a partial order

- h(x) is *consistent* with y if $(i < j) \in y \rightarrow (i < j) \in h(x)$

Just like in the multiclass we learn one $\boldsymbol{w}_i \in \boldsymbol{R}^n$ for each label, the same is done for multi-label and ranking. The weight vectors are updated according with the requirements from

 $y \in S_k$

(Consult the Perceptron in Kesler construction slide)

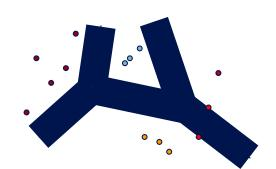
Properties of Construction (Zimak et. al 2002, 2003)

- Can learn any $argmax v_i \cdot x$ function (even when *i* isn't linearly separable from the union of the others)
- Can use any algorithm to find linear separation
 - Perceptron Algorithm
 - ultraconservative online algorithm [Crammer, Singer 2001]
 - Winnow Algorithm
 - multiclass winnow [Masterharm 2000]
- Defines a multiclass margin
 - by binary margin in \mathbf{R}^{kd}
 - multiclass SVM [Crammer, Singer 2001]



Margin Generalization Bounds

- Linear Hypothesis space:
 - $-h(\mathbf{x}) = argsort \mathbf{v}_i \cdot \mathbf{x}$
 - $\boldsymbol{v}_i, \boldsymbol{x} \in \boldsymbol{R}^d$
 - *argsort* returns permutation of {1, ..., k}
- CC margin-based bound



$$-\gamma = \min_{(x,y) \in S} \min_{(i < j) \in y} \boldsymbol{v}_i \cdot \boldsymbol{x} - \boldsymbol{v}_j \cdot \boldsymbol{x}$$
$$-\operatorname{err}_D(h) \le \Theta \left(\frac{C}{m} \left(\frac{R^2}{\gamma^2} - \ln(\delta) \right) \right)$$

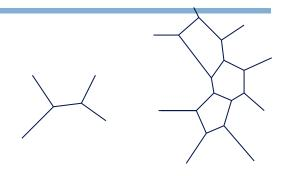
- *m* number of examples
- $R max_x ||x||$
- δ confidence
- *C* average # constraints

VC-style Generalization Bounds

- Linear Hypothesis space:
 - $-h(\mathbf{x}) = argsort \mathbf{v}_i \cdot \mathbf{x}$
 - $\mathbf{v}_i, \mathbf{x} \in \mathbf{R}^d$
 - *argsort* returns permutation of {1, ..., k}
- CC VC-based bound

$$err_{D}(h) \leq err(S,h) + \theta \left\{ \frac{\left(kdlog\left(\frac{mk}{d}\right) - ln\delta\right)}{m} \right\}^{\frac{1}{2}}$$

Performance: even though this is the right thing to do, and differences can be observed in low dimensional cases, in high dimensional cases, the impact is not always significant.



- *m* number of examples
- d dimension of input space
- δ confidence
- k number of classes

Beyond MultiClass Classification

- Ranking

- category ranking (over classes)
- ordinal regression (over examples)
- Multilabel
 - *x* is both red and blue
- Complex relationships
 - x is more red than blue, but not green
- Millions of classes
 - sequence labeling (e.g. POS tagging)
 - The same algorithms can be applied to these problems, namely, to Structured Prediction
 - This observation is the starting point for CS546.

(more) Multi-Categorical Output Tasks

- Sequential Prediction $(y \in \{1, ..., K\}^+)$
 - e.g. POS tagging ('(NVNNA)')
 - "This is a sentence." \Rightarrow D V D N
 - e.g. phrase identification
 - Many labels: K^L for length L sentence
- Structured Output Prediction $(y \in C(\{1, ..., K\}^+))$
 - e.g. parse tree, multi-level phrase identification
 - e.g. sequential prediction
 - Constrained by:
 - domain, problem, data, background knowledge, etc...