## University of Pennsylvania Department of Electrical and System Engineering System-on-a-Chip Architecture

ESE532, Fall 2019	Final	Thursday, December 19
-------------------	-------	-----------------------

- Exam ends at 11:00AM; begin as instructed (target 9:00AM). Do not open exam until instructed.
- Problems weighted as shown.
- Calculators allowed.
- Closed book = No text or notes allowed.
- Show work for partial credit consideration.
- Unless otherwise noted, answers to two significant figures are sufficient.
- Sign Code of Academic Integrity statement (see last page for code).

I certify that I have complied with the University of Pennsylvania's Code of Academic Integrity in completing this exam.

Na	ame	:									
1	2	3	4	5	6	7	8a	8b	8c	8d	Total
10	10	10	10	10	10	10	10	2	8	10	100

#### **ESE532**

Consider the following code to render augmented reality features on a real-time video stream

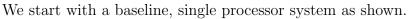
```
Thu Dec 19 06:03:26 2019
                                                  1
code_one.c
int WIDTH 4096
int HEIGHT 2048
int COLORS 3
int MASK 3
int VPARAMS 5
int VP_X 0
int VP_Y 1
int VP_XS 2
int VP_YS 3
int VP_ROT 4
int XOFF 1
int YOFF 1
int ROT 1
int XSCALE 2
int XFACT 2
int YSCALE 2
int YFACT 2
uint16_t reference[HEIGHT][WIDTH][COLORS];
uint16_t overlay[HEIGHT][WIDTH][COLORS+1]; // +1 for mask
int16_t sintable[360]; // -1 to 1 -- scaled by 2^14
int16_t costable[360];
void main() {
  while (true) { // loop Z
    augment_frame();
  }
}
void augment_frame() {
  uint16_t raw[HEIGHT][WIDTH][COLORS]; // uint16_t for 16b (2 byte) color per pixel
  uint16_t augment[HEIGHT][WIDTH][COLORS];
  uint16_t augmented[HEIGHT][WIDTH][COLORS];
  uint16_t old_viewpoint[VPARAMS];
  uint16_t viewpoint[VPARAMS];
  uint16_t *tmp_viewpoint;
  get_image(raw);
  tmp_viewpoint=old_viewpoint;
  old_viewpoint=viewpoint;
  viewpoint=tmp_viewpoint;
  compute_viewpoint(raw, reference, old_viewpoint, viewpoint);
  render_augmentation(viewpoint, overlay, augment);
  merge_frames(reference, viewpoint, raw, augment, augmented);
  send_image(augmented);
}
```

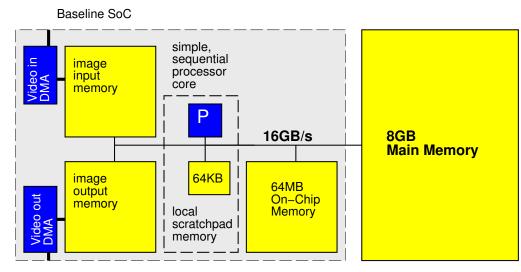
}

```
code_two.c
                  Thu Dec 19 06:03:55 2019
                                                    1
void compute_viewpoint(uint16_t ***image, uint16_t ***reference,
                        int16_t *old, int16_t *current)
{
  uint64_t best_score=MAXINT; // maximum representable integer
  for (int rot=old[VP_ROT]-ROT;rot<old[VP_ROT]+ROT;rot+=1) { // loop A</pre>
    int16_t sr=sintable[rot]; // result is a fraction
    int16_t cr=costable[rot];
    for (int x=old[VP_X]-XOFF;x<old[VP_X]+XOFF;x++) // loop B</pre>
      for (int y=old[VP_Y]-YOFF;y<old[VP_Y]+YOFF;y++) // loop C</pre>
        for (int xs=old[VP_XS]/XSCALE;xs<old[VP_XS]*XSCALE;xs*=XSFACT) // loop D</pre>
          for (int ys=old[VP_YS]/YSCALE; ys<old[VP_YS]*YSCALE; ys*=YSFACT) // loop E
            {
               uint64_t score=0;
               for (int iy=0;i<HEIGHT;iy++) // loop F</pre>
                 for (int ix=0;i<WIDTH;ix++) // loop G</pre>
                   {
                     uint16_t tx=((ix*cr+iy*sr)*xs)>>(14+8)+x; // 14 to scale sr, cr
                     uint16_t ty=((ix*sr+iy*cr)*ys)>>(14+8)+y; // +8 for xscale, yscal
                     if ((tx>=0) && (tx<WIDTH) && (ty>=0) && (ty<HEIGHT))
                       for (int c=0;c<COLORS;c++) // loop H</pre>
                         score+=abs(image[iy][ix][c]-reference[ty][tx][c]);
                   }
               if (score<best_score)</pre>
                 {
                   best_score=score;
                   current[VP_ROT]=rot;
                   current[VP_X]=x;
                   current[VP_Y]=y;
                   current[VP_XS]=xs;
                   current[VP_YS]=ys;
                 }
            }
  }
}
void render_augmentation(int16_t *current, uint16_t ***overlay, uint16_t ***image)
{
  uint16_t rot=current[VP_ROT];
  uint16_t x=current[VP_X];
  uint16_t y=current[VP_Y];
  uint16_t xs=current[VP_XS];
  uint16_t ys=current[VP_YS];
  int16_t sr=sintable[rot]; // result is a fraction
  int16_t cr=costable[rot];
  for (int iy=0;i<HEIGHT;iy++) // loop I</pre>
    for (int ix=0;i<WIDTH;ix++) // loop J</pre>
      image[iy][ix]=UNMAPPED; // assume this runs like streaming data copy
    for (int iy=0;i<HEIGHT;iy++) // loop K</pre>
      for (int ix=0;i<WIDTH;ix++) // loop L</pre>
        {
          uint16_t tx=((ix*cr+iy*sr)*xs)>>(14+8)+x; // 14 to scale sr, cr
          uint16_t ty=((ix*sr+iy*cr)*ys)>>(14+8)+y; // +8 for xscale, yscale
          if ((tx>=0) && (tx<WIDTH) && (ty>=0) && (ty<HEIGHT)
               && (overlay[ty][tx][MASK]>0))
                for (int c=0;c<COLORS;c++) // loop M</pre>
                   image[iy][ix][c]=overlay[ty][tx][c];
        }
```

```
3
```

```
code_three.c
                     Thu Dec 19 05:26:56 2019
                                                       1
void merge_frames(uint16_t ***reference, int16_t *current,
                   uint16_t ***image, uint16_t ***augment, uint16_t ***augmented)
{
  uint16_t rot=current[VP_ROT];
  uint16_t x=current[VP_X];
  uint16_t y=current[VP_Y];
  uint16_t xs=current[VP_XS];
  uint16_t ys=current[VP_YS];
  int16_t sr=sintable[rot]; // result is a fraction
  int16_t cr=costable[rot];
  for (int iy=0;i<HEIGHT;iy++) // loop N</pre>
      for (int ix=0;i<WIDTH;ix++) // loop 0</pre>
        {
           uint16_t tx=((ix*cr+iy*sr)*xs)>>(14+8)+x; // 14 to scale sr, cr
           uint16_t ty=((ix*sr+iy*cr)*ys)>>(14+8)+y;// +8 for xscale, yscale
           if ((tx>=0) && (tx<WIDTH) && (ty>=0) && (ty<HEIGHT)
               && (augment[iy][ix]!=UNMAPPED))
             {
               uint32_t diff=0;
               for (int c=0;c<COLORS;c++) // loop P</pre>
                 diff+=abs(image[iy][ix][c]-reference[ty][tx][c]);
               if (diff<THRESH)</pre>
                 for (int c=0;c<COLORS;c++) augmented[iy][ix][c]=augment[iy][ix][c];</pre>
               else
                 for (int c=0;c<COLORS;c++) augmented[iy][ix][c]=image[iy][ix][c];</pre>
             }
           else
             for (int c=0;c<COLORS;c++) augmented[iy][ix][c]=image[iy][ix][c];</pre>
        }
}
void get_image(uint16_t ***image)
{
  for (int iy=0;i<HEIGHT;iy++)</pre>
    for (int ix=0;i<WIDTH;ix++)</pre>
      for (int c=0;c<COLORS;c++)</pre>
        image[iy][ix][c]=image_in[iy][ix][c];
}
void send_image(uint16_t ***image)
{
  for (int iy=0;i<HEIGHT;iy++)</pre>
    for (int ix=0;i<WIDTH;ix++)</pre>
      for (int c=0;c<COLORS;c++)</pre>
        image_out[iy][ix][c]=image[iy][ix][c];
}
```



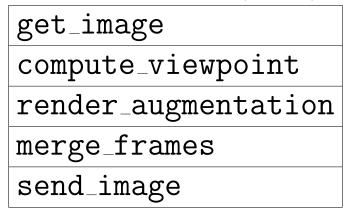


- For simplicity throughout, we will treat non-memory indexing adds (subtracts count as adds), compares, abs, shifts, and multplies as the only compute operations. We'll assume the other operations take negligible time or can be run in parallel (ILP) with the adds, abs, shift, multiplies, and memory operations. (Some consequences: You may ignore loop and conditional overheads in processor runtime estimates; you may ignore computations in array indecies.)
- Baseline (simple, sequential) processor can execute one multiply, compare, shift, abs, or add per cycle and runs at 1 GHz.
- Data can be transferred between pairs of memory (including main memory) at 16 GB/s when streamed in chunks of at least 2048B. Assume for loops that only copy data can be auto converted into streaming operations.
- Non-streamed access to the main memory takes 100 cycles and can move 8B.
- Non-streamed access to image and 64 MB on-chip memories takes 10 cycles and can move 8B.
- Baseline processor has a local scratchpad memory that holds 64KB of data. Data can be streamed into the local scratchpad memory at 16 GB/s. Non-streamed accesses to the local scratchpad memory take 1 cycle.
- Baseline processor is 1 mm<sup>2</sup> of silicon including its 64KB local scratchpad.
- By default, all arrays live in the 8 GB main memory.
- image\_in and image\_out live in the respective image input and image output memories.
- Arrays for sintable, costable and viewpoints (old\_viewpoint, viewpoint) live in local scratchpad memory.
- Assume scalar (non-array) variables can live in registers.
- Assume all additions are associative.
- Assume comparisons, adds, and multiplies take 1 ns when implemented in hardware accelerator, so fully pipelined accelerators also run at 1 GHz. A compare-mux operation can also be implemented in 1 ns. Consider abs and shift free in hardware.
- Data can be transferred to accelerator local memory at the same 16 GB/s when streamed in chunks of at least 2048B.

- 1. Simple, Single Processor Resource Bounds
  - (a) Based only on the resource bound for compute operations, what throughput can a simple, single processor system achieve [answer in frames/second, or equivalently, augment\_frame calls per second]?

(b) Based only on the resource bound for memory operations, what throughput can a simple, single processor system achieve [answer in frames/second]?

- 2. Based on the simple, single processor mapping from Question 1:
  - (a) What function is the bottleneck? (circle one)



(b) What is the Amdahl's Law speedup if you only accelerate the identified function?

# ESE532

	Data	Associative	Must be
Loop	Parallel?	Reduce?	Sequential?
A			
F			
К			
N			
Ζ			
(main)			

3. Data Parallel and Reduce: Classify Loops

- 4. Data Streaming:
  - (a) Can the producer and consumer operate concurrently on the same input image? or must the consumer work on a different (earlier) input image? ("Same Image?" column)
  - (b) How big (minimum size) does the buffer (or other data storage space) need to be between the identified loops in order to allow the loops to profitably execute concurrently?

(Hint: Based on data dependencies, under what scenarios and granularity can the identified loops act as a producer-consumer pair in a pipeline.)

Loop Pair	(a) Same	(b) Size
Loop Pair	Image?	(bytes)
$\texttt{get\_image}  ightarrow \texttt{compute\_viewpoint}$		
$compute_viewpoint \rightarrow render_augmentation$		
$\texttt{render\_augmentation} \rightarrow \texttt{merge\_frames}$		
$\texttt{merge\_frames}  ightarrow \texttt{send\_image}$		

Explain size choices for partial credit consideration.

### 5. Latency Bound

(a) What is the critical path (latency bound) for the entire computation as captured in the augment\_frame function?

(b) What is the latency bound Iteration Internal (II) for the main computation? (Hint: builds on part (a).)

(This page intentionally left mostly blank for answers and pagination.)

- 6. Consider rewriting the body of compute\_viewpoint to minimize the memory resource bound by exploiting the scratchpad memory and the 64 MB on-chip memory and streaming data transfers.
  - (a) Identify new temporary arrays allocated to scratchpad memory or 64MB on-chip memory (and specify which memory each new array is in).

(b) Describe how you use these arrays.

(c) Account for total memory usage in the local scratchpad.

(d) Estimate the new memory resource bound for your optimized compute\_viewpoint.

(This page intentionally left mostly blank for answers.)

- 7. Consider a multiprocessor design that included N copies of a vector processor with 16 vector lanes, each operating on 16b data. This is a single-issue vector processor that can either issue one vector or one scalar operation on each cycle. Assume the loops you identifed as data parallel or reduce operation in Question 3 are perfectly vectorizable. Each vector processor requires 2 mm<sup>2</sup> including a local 64KB data scratchpad.
  - (a) Based on computational requirements alone, how many vector processors do you need to achieve a 30 frame per second frame rate? [for this problem, ignore memory and communication]

(b) Identify how the processors are used.

(This page intentionally left mostly blank for pagination and answers.)

- 8. Considering a custom hardware accelerator implementation for compute\_viewpoint where you are designing both the compute operators and the associated memory architecture. How would you use loop unrolling and array partitioning to achieve guaranteed throughput of 30 frames per second of throughput. while minimizing area? Use the following area model in units of mm<sup>2</sup>:
  - *n*-bit counters:  $n \times 10^{-5}$
  - *n*-bit adder:  $n \times 10^{-5}$
  - $16 \times 16$  multiplier:  $2.5 \times 10^{-3}$
  - p-port, w-bit wide memory holding d words:  $w(1+p)(d+6) \times 10^{-7}$

Make the (probably unreasonable) assumption that reads from these memories can be completed in one cycle.

(a) Unrolling for each loop?

Loop	Unroll Factor
A	
В	
С	
D	
Е	
F	
G	
Н	

(b) For the unrolling, how many multipliers and adders?

Multipliers	
Adders	

(note: for upcoming area calculation, you will need to break down adders by size.)

(c) Array partitioning for each array?

Note: blank rows left for local arrays you may have added when optimizing memory in Question 6.

Array	Array Partition	Ports	Width	Depth/partition
old[]				
current[]				
sintable[]				
costable[]				
image[]				
reference[]				

(d) Estimate the area for the accelerator.

## Code of Academic Integrity

Since the University is an academic community, its fundamental purpose is the pursuit of knowledge. Essential to the success of this educational mission is a commitment to the principles of academic integrity. Every member of the University community is responsible for upholding the highest standards of honesty at all times. Students, as members of the community, are also responsible for adhering to the principles and spirit of the following Code of Academic Integrity.\*

Academic Dishonesty Definitions

Activities that have the effect or intention of interfering with education, pursuit of knowledge, or fair evaluation of a students performance are prohibited. Examples of such activities include but are not limited to the following definitions:

A. Cheating Using or attempting to use unauthorized assistance, material, or study aids in examinations or other academic work or preventing, or attempting to prevent, another from using authorized assistance, material, or study aids. Example: using a cheat sheet in a quiz or exam, altering a graded exam and resubmitting it for a better grade, etc.

**B.** Plagiarism Using the ideas, data, or language of another without specific or proper acknowledgment. Example: copying another persons paper, article, or computer work and submitting it for an assignment, cloning someone elses ideas without attribution, failing to use quotation marks where appropriate, etc.

**C. Fabrication** Submitting contrived or altered information in any academic exercise. Example: making up data for an experiment, fudging data, citing nonexistent articles, contriving sources, etc.

**D. Multiple Submissions** Multiple submissions: submitting, without prior permission, any work submitted to fulfill another academic requirement.

**E.** Misrepresentation of academic records Misrepresentation of academic records: misrepresenting or tampering with or attempting to tamper with any portion of a students transcripts or academic record, either before or after coming to the University of Pennsylvania. Example: forging a change of grade slip, tampering with computer records, falsifying academic information on ones resume, etc.

**F. Facilitating Academic Dishonesty** Knowingly helping or attempting to help another violate any provision of the Code. Example: working together on a take-home exam, etc.

**G. Unfair Advantage** Attempting to gain unauthorized advantage over fellow students in an academic exercise. Example: gaining or providing unauthorized access to examination materials, obstructing or interfering with another students efforts in an academic exercise, lying about a need for an extension for an exam or paper, continuing to write even when time is up during an exam, destroying or keeping library materials for ones own use., etc.

\* If a student is unsure whether his action(s) constitute a violation of the Code of Academic Integrity, then it is that students responsibility to consult with the instructor to clarify any ambiguities.