ANONYMOUS AUTHOR(S)

1 2

3 4

5

6

7

8

9

10

11

12

13

14

15

16

17

18

19

20

21

22

23

24 25

26

27

28

29

30

31

32

33

34

41

45

46 47 An attractive feature of testing frameworks like QuickCheck is their domain-specific languages for custom generators of random test data. Programmers value such handcrafted generators for two reasons: they can guarantee invariants, such as ordering constraints on binary search trees, by construction, and they can control the distributions of generated values.

How easy is it to tune distributions to achieve desired properties? Surprisingly hard, as it turns out! We investigate the distributions produced by some familiar generation strategies for unlabeled binary trees and observe that it is quite challenging to achieve both a good distribution of tree sizes and a good distribution of tree shapes. The fundamental issue is locality of control-the way QuickCheck generators for recursive data structures are naturally written as recursive functions makes it unnatural to express generators that exert global control over distributional properties.

We propose instead a novel abstraction, holey generators, that makes a sequence of global random choices about where to incrementally extend a tree. This abstraction supports much more direct control over distributions; we show how changing a single parameter yields bushy, stringy, left-leaning, right-leaning, and (most challenging) uniformly distributed trees. Moreover, the core applicative combinators for building holey generators can be extended with a monadic interface, supporting generators for data with invariants, like ordered trees and heaps. Finally, we evaluate holey generators in practice, showing that they easily achieve testing performance comparable to expert-tuned classic generators. We concentrate on the case of binary tree structures, with and without invariants; at the end, we discuss prospects for generalizing to other data types.

INTRODUCTION 1

This book fills a much needed gap. - Saul Gorn

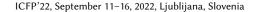
Property-based testing (PBT) is a popular bug-finding technique, particularly in the Haskell community where QuickCheck [3] is the de facto testing tool of choice. QuickCheck allows users to define properties-Boolean-valued functions that validate a system's behavior on a single given input-and test that they return True on many randomly generated arguments. The process of generating these random arguments can be automated much of the time, but to efficiently generate data structures with invariants, like binary search trees (BSTs), the programmer must write generators: functions expressed using QuickCheck's domain-specific language which return randomly-chosen structures that are valid with respect to the invariants.

A simple QuickCheck generator for BSTs might be written like this:

```
data Tree = Leaf | Node Tree Int Tree
35
            genBST :: (Int, Int) -> Gen Tree
36
            genBST (lo, hi) | lo >= hi = return Leaf
37
            genBST (lo, hi) =
38
              oneof [return Leaf,
39
                      do
40
                        x <- choose (lo, hi)</pre>
                        1 <- genBST (lo, x - 1)
42
                        r <- genBST (x + 1, hi)</pre>
43
                        return (Node 1 x r)]
44
```

This produces valid BSTs by generating a value in a range and recursively generating children whose keys fall in appropriate smaller ranges. It uses QuickCheck's monadic Gen abstraction and

ICFP'22, September 11-16, 2022, Ljublijana, Slovenia 2022.



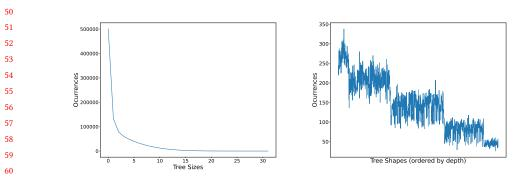


Fig. 1. Left: The size distribution of one million generated BSTs. Right: the shape distribution of BSTs of size 8, ordered shortest to tallest by depth (note that the smallest possible depth is 4).

combinators such as choose (which samples from a discrete range) and oneof (which invokes a generator chosen at random from a list) to build up larger generators from smaller ones.

This rather naïve generator is not very useful for finding bugs, as many have observed. To see why, let's look at the *distribution* of values that it produces (Figure 1). Each of these graphs points to a serious problem. The first shows that most of the values produced by this generator have size 1 or 2; these are far too small to catch many bugs, and even if they could, there is no point in trying Leaf 500,000 times! The second plot, showing the different shapes of size-8 trees that were generated, highlights that some shapes of trees are more popular than others. The generator seems to prefer the short, bushy trees on the left of the graph over the tall, stringy trees on the right.

But wait-doesn't QuickCheck provide tools for addressing exactly these kinds of issues? Yes, it does! The "real-world" version of the above generator would be closer to this:

```
77
            genBST :: (Int, Int) -> Gen Tree
            genBST bnd = sized (aux bnd)
78
79
              where
                aux (lo, hi) n | lo >= hi || n <= 1 = return Leaf
80
                aux (lo, hi) n =
81
                  frequency [(1, return Leaf),
82
                              (5. do
83
                                   x <- choose (lo, hi)</pre>
84
                                   l <- aux (lo, x - 1) (n `div` 2)
85
                                   r <- aux (x + 1, hi) (n `div` 2)
86
                                   return (Node 1 x r))]
```

This version uses two different techniques to get better distributional control. First, it uses sized to 88 extract QuickCheck's hidden size parameter and pass it around as the n parameter to the recursive 89 aux function. By cutting off generation when n reaches 1 and halving it as the generator recurses, 90 we ensure that the tree does not get too large. If the size parameter is set to 30 for example, this 91 generator will not produce trees that are more than $\log_2(30) \approx 5$ nodes deep. (During testing, the 92 size parameter automatically ranges from 0 to 99; even at its maximum value, generated trees 93 cannot be more than 6 nodes deep.) Additionally, this version replaces the one of combinator (which 94 makes uniform choices) with frequency (which annotates choices with weights), preferring Nodes to 95 Leafs at a 5-to-1 ratio. 96

Does this fix our problems? Sadly, not really. Take a look at the graphs now:

97 98

61 62

63 64 65

66

67

68

69

70

71

72

73

74

75

76

87

ICFP'22, September 11-16, 2022, Ljublijana, Slovenia

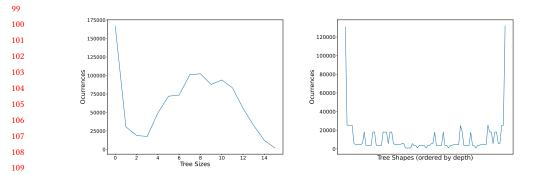


Fig. 2. Left: The size distribution of one million generated trees using the tuned generator. Right: the shape
 distribution of the tuned generator for trees of size 8, with x axis ordered by depth.

The sizes are more reasonable: using sized prevents *very* large trees and puts a bit more weight on mid-sized trees, between 6 and 12 nodes. But the shape distribution is *much worse*: every size-8 tree generated has depth exactly 4, leading to only 95 of the possible 1430 shapes occurring at all, with two of the shapes accounting for nearly a quarter of the total draws! This doesn't work either.

One could go down a rabbit hole here, attempting to solve this problem with increasingly complex generators. Some experienced QuickCheck users like to dynamically compute frequency weights using the size parameter, randomly split the size in different parts of the tree, and employ other sophisticated tuning strategies. These techniques can get testers closer and closer to the their desired behavior, but they require more and more effort and expertise to implement. Ultimately we are left with a question: why is it so difficult to achieve declarative control over tree sizes and shapes?

The problem with the methods we've discussed so far is that control over distributions is applied *locally*, without regard for broader context. When we recursively build a binary search tree by building left and right subtrees, the recursive calls don't know how their results will be used in assembling a larger tree. In BSTs, this lack of communication results in generated trees with a short and bushy structure; long, stringy trees are very unlikely to occur.

What we need is a generic way for different parts of the generation process to depend on one another: decisions made to generate one subtree should be able to influence the decisions made to generate the next ones. In other words, instead of local control, we want *global* control over the distribution. Global control is difficult to achieve because it requires more complex program structure than straightforward recursive functions. We will need a better abstraction than classic QuickCheck generators if we hope to have a usable interface that allows for global control.

But why (you might ask), if we want more control over the distribution of tree shapes, do we not use a system like FEAT [4] instead of classic QuickCheck? This is a reasonable question! FEAT can generate values of any algebraic datatype at any specified size, with a controllable distribution, so in particular it can certainly generate binary trees that are better distributed than what we've seen. The problem with FEAT is that it has trouble with generators for data satisfying additional invariants (like binary *search* trees).

To see why, notice that the classic QuickCheck generator above relies on Haskell's do-notation to sequence generators that depend on one another:

```
    143
    do

    144
    x <- choose (lo, hi)</td>

    145
    l <- aux (lo, x - 1) (n `div` 2)</td>

    146
    r <- aux (x + 1, hi) (n `div` 2)</td>
```

147

return (Node l x r)

148 149

154

155

156

157

158

166

167

168

169

170

181

182

183

184

185

186

187

188

189

190

191 192

Here, the calls to aux take x as an argument, which is only available after the call to choose. FEAT
 does not support this kind of monadic dependency: it only provides an Applicative abstraction that
 runs two component generators independently and combines their results.[15]¹ It appears that
 FEAT and similar interfaces do not provide enough power for our use cases.

So... what to do? Classic QuickCheck generators provide a powerful monadic interface but give only local control over the distributions of shapes and sizes of the values generated. We do not seem to have a way to build generators that (a) allows users to write in an easy-to-use expressive monadic style, while also (b) providing *global* control over the distributional choices that influence the structures they generate.

The first step in addressing a problem is to understand that you have it. Accordingly, the first contribution of this paper is to bring this problem to the attention of the larger community. The deficiencies of local control appear in lots of abstractions for generating random data. All recursive QuickCheck generators must deal with the same issues that motivate this exploration, since they use the same inherently problematic local distribution control methods. This is clearly not a satisfactory state of affairs, and we hope this paper serves as a call to arms for PBT researchers to study the problem of global distributional control more closely.

Solving this problem in general appears quite challenging (see Section 7). As a first step, we attack the case of binary trees, with and without invariants, developing an approach to the problem of generation with global control and monadic invariants that solves this case. This *holey generator* technique is a new method for writing generators that combines global control with a monadic interface for invariant maintenance.

The presentation proceeds in two stages. In the first (Section 2), we introduce the basic idea of 171 our technique and demonstrate how to use it to generate unlabeled binary trees using a simple 172 applicative interface; Section 3 then shows how to instantiate this interface to obtain a uniform 173 distribution over tree shapes of a given size. In the second stage (Section 4), we introduce the rest of 174 the holey abstraction and explain how it gives global control over the distributions of labeled tree 175 types with constraints on labels, like BSTs. Section 5 demonstrates that our newfound distributional 176 control makes it painless to write a holey generator that performs as well as a painstakingly-tuned 177 classic one on a slate of tests drawn from How To Specify It! [11]. Finally, Section 7 discusses future 178 directions, including ways of generalizing the holey approach beyond binary trees, as well as other 179 methods for distributional control. 180

2 HOLE-FILLING GENERATORS

As we learned through our experiments in Section 1, the fundamental problem behind the poor distributions generated by classic QuickCheck generators is that they make random decisions about the shape of their outputs *locally*, without taking into account the context that the generated value will be placed into. Our goal, then, is to design an abstraction that empowers users to make random choices that depend on the global state of the structure that's been generated so far, while still allowing the programmer to write generators in a familiar recursive style. It is not easy to do this with the classic generator abstraction, since a generator (like any function) cannot observe the context in which it has been invoked without the programmer explicitly threading around some kind of state, which would interrupt the "recursive style" of generator writing.

¹⁹³ ¹Technically, FEAT *can* support a monadic interface, but random generation using it is intractable. The bind (>>= :: Enumerate a -> (a -> Enumerate b) -> Enumerate b) would need to eagerly enumerate all of the values of type a to generate a single value of type b.

203 204 205

206

207

208

209

210

211

222

223

224 225

226

227

228

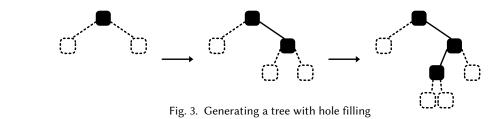
229

230

231

232

233



In this section we describe our abstraction, explain why it works, and discuss how to use it to obtain specific distributions.

Filling Holes. To untie the knot created by recursive generators, we subtly shift how we think about generating values. Instead of generating entire structures recursively in one go, we take a step-by-step approach where structures are generated by repeatedly replacing one leaf, somewhere in the structure, with a node.

We can operationalize this new perspective by defining a recursive generator type Holey a as a sort of state machine whose states are binary tree structures of type a with "holes at the leaves." Each transition in this state machine represents the "filling" of a hole by replacing it with either a new node constructor (with two new holes as children), or a leaf constructor. The state machine presentation of Holey a is suggestive of how it can be run: to generate a value of type a, we repeatedly transition the system some number of times and take the final state element as the resulting value. Figure 3 shows the process of building an unlabeled binary tree through repeated hole-filling.

Concretely, this machine state is represented as (1) a value of type a recording the tree that has been constructed so far, plus (2) a "skeleton" of a binary tree that we call an HTree, whose structure mirrors that of the value a exactly.

```
data Hole = Here | L Hole | R Hole
```

data HTree = HoleLeaf | DoneLeaf | HNode HTree HTree deriving (Eq,Ord,Show)

The HTree has two kinds of leaves: HoleLeafs, which mark the location of a hole, and DoneLeafs, which mark leaves in the current tree which cannot be further extended with a new node.² Formally, a Holey a is a record with three fields.

data Holey a = Holey
{ done :: a,
 treeOfHoles :: HTree,
 fill :: Hole -> Holey a
}

The first is done :: a, the current state of the partially-completed tree of type a. The second is an HTree 234 whose structure mirrors that of the done value, but whose leaves mark either completed sub-trees, 235 or holes which can yet be filled. The final field is the transition function fill :: Hole -> Holey a, 236 which, given the location of a hole in the HTree as a path from its root to the leaf, returns a new 237 state where the hole in question has been filled with a new structure, possibly containing more 238 holes. In the case that fill is called with a path to a hole that is not actually present in the HTree, 239 the generator will fail. In practice, this will never happen, since fill is only used by the function 240 that runs the holey generator. 241

 ²⁴² ²In a Holey gen for *unlabeled* trees, all of the leaves in the HTree are HoleLeafs. Because of this, the content of this section works just as well with Holey a defined without the HTree field, using the only done field as the state. While we will not see trees with labels until Section 4, it seems best to introduce the full Holey abstraction here.

Given a Holey a, we can repeatedly fill randomly chosen holes from the hole tree to build up a final value of type a. Crucially, since we have access to the HTree when we pick which hole to fill, the choice of hole can depend on the structure of the hole tree, and by proxy, the entire structure that has been generated so far. Moreover, since hole-filling adds one node at a time, we can control *exactly* how large our structures will be! A Holey a generator separately gives control over the shapes of your trees using global hole choices and control over the sizes by choosing the number of holes to be filled.

Generators 'n Combinators. To help users effectively build holey generators, we provide an instance for the Haskell Applicative typeclass, which defines a way of combining two independent holey generators. A precondition for this is that we must also provide an instance for the Functor type-class: a function fmap which lifts a function between binary tree types a -> b to Holey a -> Holey b. Given f :: a -> b and r :: Holey a, we update r by applying f to the partial tree done r and post-composing the transition function fill r with a recursive call fmap f to transform the next states.

```
instance Functor Holey where
  fmap f r = r {fill = fmap f . fill r, done = f (done r)}
```

The applicative interface for Holey is more interesting, as it substantiates parts of the discussion that, so far, have been mostly hand-waving. The applicative "combination function" <*> :: Holey (a -> b) -> Holey a -> Holey b is where all the action happens.

```
265
         instance Applicative Holey where
266
           pure x =
             Holey
267
                { treeOfHoles = DoneLeaf,
268
                  fill = (error "No holes left to fill!"),
269
                  done = x
270
                }
271
           rf <*> rx | isDone rf = done rf <$> rx
272
           rf <*> rx | isDone rx = ($ done rx) <$> rf
273
           rf <*> rx =
274
             Holey
275
                { treeOfHoles = HNode (treeOfHoles rf) (treeOfHoles rx),
276
                  fill = \case
                    L h -> fill rf h <*> rx
277
                    R h -> rf <*> fill rx h
278
                    Here -> error "No holes left to fill!",
279
                  done = done rf (done rx)
280
                }
281
```

When we combine two holey generators into one with <*>, the combined generator's remaining holes are those of the two arguments—that is, the tree of holes of the combined generator has as subtrees the two trees of the argument generators. Since the treeOfHoles of the combined generator has two subtrees, a call to fill will provide a Hole which is either L h or R h. In the former case, the hole h on the left argument rf is filled; in the latter case, the hole h in rx.

Critically, the HTree manipulations in <*> ensure that the shape of the current HTree tracks the shape of the current partial value being generated. When two nontrivial (i.e., "both sides not pure") generators are combined with <*> (as in UNode <\$> holeyUTree <*> holeyUTree) the internal HTree gains an HNode. But, if either of the two argument generators have no holes, they can be combined with the other *without* adding a node to the HTree using the fmap function from the functor instance (written infix with <\$>). This means that the internal state of the generator can stay in sync with the value it is generating.

294

260

261

262

263

The applicative interface also requires a function pure $:: a \rightarrow Holey a$, which constructs a "trivially holey" generator from a value. Given x :: a, it returns the generator with no holes to fill.

We next define a combinator we call orFill, which emulates a common use of the oneOf function in QuickCheck: to provide a base case to a recursively-defined generator. For a base-case value (usually a leaf) x and a holey generator r, we define x `orFill` r to be the generator whose current tree is a leaf node x, with a single hole that, when filled, results in the generator r. This combinator commonly provides the outermost structure of a generator, choosing between stopping the recursion at a leaf or continuing with a recursive call.

```
303

304 orFill :: a -> Holey a -> Holey a

304 orFill x r = Holey {treeOfHoles = HoleLeaf, fill = \Here -> r, done = x}

305

306 With these combinators, we can write a simple holey generator for unlabeled trees.

307 data UTree = ULeaf | UNode UTree UTree deriving (Eq, Ord, Show)

308

309 holeyUTree :: Holey UTree

310 holeyUTree = ULeaf `orFill` (UNode <$> holeyUTree <*> holeyUTree)
```

```
311
```

324

325

312 Sampling from Holey Generators.

When deciding what holes to fill next, the generator can (1) inspect its internal state to find out 313 the shape of the value that is has built so far, (2) pick one of the holes it sees, and (3) update its 314 internal state in tandem with updates to the value being generated. This leaves the question of 315 choosing a hole in step (2). How one makes these random choices determines the distribution over 316 shapes that the generator will denote, and a good distribution makes all the difference in finding 317 bugs quickly. To this end, we define a HoleWeighting to be a function HTree -> [(Int, Hole)] mapping 318 states of the hole tree to a list of weighted holes in that tree to choose from. Holes with higher 319 weight are chosen with higher probability, and lower weights are chosen with lower probability. 320 Formally, given the weighted list $[(n1,h1),(n2,h2), \dots, (nk,hk)]$, we sample which hole to fill next 321 from the categorical distribution over the holes h1 ... kh with probabilities equal to the associated 322 weight divided by the sum of all the weights. 323

```
type HoleWeighting = HTree -> [(Int,Hole)]
```

Given a HoleWeighting, we can begin to sample from our random generators. In practice, we will accomplish this by *interpreting* holey generators into standard QuickCheck generators in QuickCheck's Gen monad and then sample from those. The interpretation function recursively from Holey a into Gen a is a straightforward translation of the intuitive semantics of holey generators: it iteratively fills holes until done.

```
331
         recursively :: HoleWeighting -> Holey a -> Gen a
332
         recursively f p = sized $ go p 0
333
           where
             go r _ _ | isDone r = return (done r)
334
             go r n target | n == target = return (done r)
335
             go r n target = do
336
               i <- frequency (second pure <$> f (treeOfHoles r))
337
               go (fill r i) (n + 1) target
338
```

The auxiliary function go :: Holey a -> Int -> Gen a defines a single iteration of a loop that will run until either all of the holes have been filled (the first guard), or the structure has reached the desired size (the second). The "body" of the loop passes the tree of holes to the user-specified hole-weighting function, then samples a hole from it. This hole is filled, and the loop proceeds.



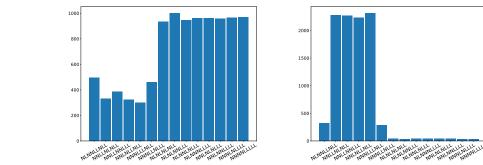


Fig. 4. Frequency of each of the size-4 trees, ordered by increasing depth, in a draw of 10,000 trees from a depth-weighted distribution (left) and an inverse-depth-weighted distribution (right). X-axis labels are trees "serialized" by a preorder traversal (N = Node, L = Leaf).

Controlling the Distribution. Of course, we are still waiting to answer the most important question: How does one choose the HoleWeighting function? Ideally, one chooses it to ensure that the important parts of the input space are adequately explored. If, for example, the programmer suspects that bugs may be revealed by input trees that are long and stringy, they could assign weights to the holes that are exponentially growing with the depth of each hole. This way, in a partially completed tree, the deeper-down holes in the tree are exponentially more likely to be filled, leading to a "chain reaction," where deep trees beget deeper trees.

```
depthWeighted :: HoleWeighting
depthWeighted t = (h \rightarrow (f h, h)) <$> holes t
  where
    f h = 4 ^ holeDepth h
```

In the left part of Figure 4, we present a graph showing all of the trees of size 4 and their relative frequencies in a draw of 10,000 trees from a holey generator using depthWeighted. From left to right, the trees are ordered by increasing depth.

Conversely, suppose the programmer believes that a bug will make itself known if tested against trees that are short and squat? They could consider weighting deeper holes lower, as in inverseDepthWeighted below.

```
inverseDepthWeighted :: HoleWeighting
379
          inverseDepthWeighted t = (h \rightarrow (f h, h)) < hs
380
            where
381
              hs = holes t
382
              maxDepth = maximum (holeDepth <$> hs)
383
              f h = 4 \wedge (maxDepth - holeDepth h)
```

This hole weighting gives holes exponentially more weight the closer they are to the root (compared to the current deepest hole). The graph in the right part of Figure 4 shows the opposite story from 386 the graph in Figure 4, with shorter, squatter trees now much more likely. 387

What if the programmer believes that the bug will rear its head on inputs that are severely left 388 or right skewed? In this case, they could heavily weight holes which are left-leaning; the weighting 389 function below operationalizes this by weighting holes exponentially based on how many "left 390 turns" there are on a path from the root down to the hole. The corresponding histogram for this 391 392

344 345

346

347 348

349

350

351

352 353

354 355

356

357

358 359 360

361

362

363

364

365

366

367

368

369

370

371 372

373

374

375

weighting is in Figure 5, where the x-axis is ordered using the natural lexicographic order on binary trees.

All three of these hole weightings induce QuickCheck generators that are very difficult to express using the classic recursive generation style. Again, this boils down to the lack of local control: all of the hole weightings described above leverage the global view of the HTree to choose which holes to fill next.

An ultimate demonstration of the power and control we claim to be able to harness with hole weightings would be to give a hole weighting which induces a *uniform* distribution over the set of shapes of possible values, for every fixed size. It's not at all clear how to accomplish this with classic QuickCheck generators using traditional tuning idioms—even for the simple case of binary trees

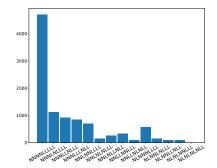


Fig. 5. Frequency of each of the size-4 trees, ordered lexicographically, in a draw of 10,000 trees from a left-weighted distribution.

that we consider in this paper—so demonstrating how uniformity can be accomplished with holey
generators would truly show the flexibility of our technique. (This is not to say that a uniform
distribution is necessarily what's wanted for testing—generally it is not. But it is an excellent
challenge for any method that claims to be able to control the distribution of tests.)

So, do holey generators allow us to encode the uniform distribution? It turns out that they do! But it will take a bit of explaining to get us there.

As a first cut, let's try choosing to fill each hole in the tree uniformly at random.

```
unweighted :: HoleWeighting
unweighted t = map (1,) (holes t)
```

This gets much closer to uniformity than the tuned classic QuickCheck generator (as shown in Figure 6), but it doesn't *actually* give rise to the uniform distribution of trees of a fixed size. Why not? The problem is that there are almost always multiple ways to arrive at the same tree through repeated node insertion, which makes some trees more heavily weighted in the distribution than others. But this failure yields an important insight: we "just" need to correct for all of the possible ways that a tree could have been reached. This will be the core of our solution in the next section.

3 UNIFORM TREES

Now with a clearer picture of the challenge ahead, let's more precisely define the goal. We need to 433 derive a function uniform :: HoleWeighting which, when plugged into the recursive generator for 434 binary trees, yields the uniform distribution on trees of every fixed size. More specifically, uniform 435 needs to assign weights to every hole in every possible tree so that filling *n* holes according to those 436 weights generates a uniformly chosen tree of size *n*. Formally, we would like that, for every $n \ge 0$, 437 the distribution denoted by generate (resize n (genUTree uniform)) is the uniform distribution on 438 trees of size *n*. That is, the probability of each tree should be $\frac{1}{C_n}$, where C_n is the *n*-th Catalan 439 Number: the number of unlabled, ordered, binary trees with *n* nodes [7]. 440

441

401

402

403

404

405

406

407

419

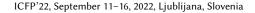
420

421 422

423

424

431



444

445

446

447

448

449 450

451

452 453 454

455 456 457

458

459

460

461

462

463

464

465

466

467

468

469

470

471

472

Anon.

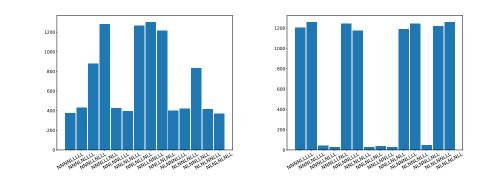


Fig. 6. Frequency Charts, k = 4, n = 10000. Left: unweighted holey generator. Right: classic QuickCheck Generator

For the case of binary trees, this problem is tractable. The key insight is to think of choosing the next hole as a *random walk* down the hole tree: a process that starts at the root of the tree and makes independently random choices to "go left" or "go right" until it reaches a leaf. The weight (or probability) of each hole in uniform h will be the probability of that random walk ends up at that hole: the product of the probabilities of the choices it made along the way. The challenge of constructing uniform then reduces to the challenge of setting the random walk probabilities in such a way that the resulting hole weighting induces the uniform distribution on trees of each size.

Somewhat surprisingly, we can derive an efficiently computable solution for these random walk probabilities, where the probability of taking a left or right turn at a specific node during the walk depends only on the *sizes* of the left and right subtrees rooted at that node.

We also impose the helpful invariant that the generation process will be uniform "at every step." This need not be the case—if you know that you intend to produce a uniformly random tree of size n by repeated node insertion, there is no reason a priori to insist that the terminating this process after k steps yield a uniformly random tree of size k. However, we will adopt this invariant as it greatly reduces the difficulty of computing the probabilities.

473 Calculating the Weights. To find the right random walk probabilities, let's examine what happens 474 when we add a node to a partially built tree by filling a hole chosen by the random walk. By 475 determining what must be true of the walk probabilities in order for the outcome of this addition 476 to be a uniformly chosen tree, we will derive constraints on the probabilities that can be turned 477 into a method for computing them.

Suppose we have so far generated a tree t of size *n*, and that we've chosen the next hole to fill by 478 taking a random walk down the tree. Let t' be the new tree (of size n + 1) after filling this hole with 479 a node. What is the probability that this hole is on the left side of the tree (i.e., that the first step in 480 the random walk was to the left)? Formally, we would like to find $P_n(d \mid l, r)$: the probability that, 481 when our walk encounters a tree of size n with left subtree of size l and right subtree r, it turns in 482 the direction $d \in \{L, R\}$. These probabilities are sufficient to define the random walk, and hence the 483 probabilities of filling each hole in every possible tree. To fix some more notation, let $P_n(l, r)$ be the 484 overall probability of generating a tree of size n with left and right subtrees of size l and r, and let 485 $P_n(l, r, d)$ be the probability of generating a tree of size *n* with a left subtree of size *l* and a right 486 subtree of size *r* and then taking the first step in the walk down the tree to a hole in direction *d*. 487

For the moment, let's suppose that both the left and right subtrees of t' are nonempty—we will return to the edge cases later. Let $1 \le k \le n - 1$ be the size of the left subtree of t' (and n - k the

size of the right subtree). Given this setup, there are only two possibilities for the sizes of the two 491 immediate subtrees of t: either the hole was chosen on the left, and it has a left subtree of size k - 1492 and right subtree of size n - k, or the hole was chosen on the right and it has a left subtree of size k 493 and a right subtree of size n - k - 1. These two options are shown in diagram form in Figure 7. 494

This realization about the specific trees t and t' 495 gives an important insight about the random walk 496 probabilities. Since there are only two possible ways 497 that we could have arrived at a tree with a left/right 498 split like t', namely (k, n - k), the probability of 499 generating a tree with that split has to be equal to 500 the sum of the probabilities of (1) generating a tree 501 of size *n* with left/right split (k - 1, n - k) and then 502 the random walk going left, and (2) generating a tree 503 of size *n* with left/right split (k, n - k - 1) and then 504 the random walk going right. Symbolically, we have: 505

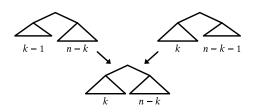


Fig. 7. The ways of getting to a binary tree of size n + 1 with k nodes on the left, and n - k nodes on the right.

$$P_n(k-1, n-k, L) + P_n(k, n-k-1, R) = P_{n+1}(k, n-k)$$
(1)

But of course, the choices made during shape generation are all independent, and so the probability 508 of encountering a tree with a particular left/right balance and then going left is the product of the 509 probabilities of seeing such a tree, times the probability of going left at such a tree. So, we can 510 re-write equation (1) as: 511

$$P_n(k-1,n-k)P_n(L \mid k-1,n-k) + P_n(k,n-k-1)P_n(R \mid k,n-k-1) = P_{n+1}(k,n-k)$$
(2)

But some of these probabilities are knowable. By the uniform-at-every-step assumption, the probability of encountering an *n*-node tree with left/right subtrees of size *l* and *r* is precisely the fraction of *n* node trees with subtrees of those sizes: 516

$$P_n(l,r) = \frac{C_l C_r}{C_n}$$

Moreover, the probabilities of going left and right are complements, since the walk always goes somewhere with probability 1:

$$P_n(\mathbf{L} \mid l, r) + P_n(\mathbf{R} \mid l, r) = 1$$

523 Using these facts we can simplify equation (2) to:

$$\frac{C_{k-1}C_{n-k}}{C_n}P_n(L \mid k-1, n-k) + \frac{C_kC_{n-k-1}}{C_n}\left(1 - P_n(L \mid k, n-k-1)\right) = \frac{C_kC_{n-k}}{C_{n+1}}$$
(3)

To simplify notation somewhat, we define $P_n(k)$ to be $P_n(L \mid k, n - k - 1)$. Rewriting (3), we can plainly see that this equation defines a recurrence relation on $P_n(k)$, for $1 \le k < n-1$

$$\frac{C_{k-1}C_{n-k}}{C_n}P_n(k-1) + \frac{C_kC_{n-k-1}}{C_n}\left(1 - P_n(k)\right) = \frac{C_kC_{n-k}}{C_{n+1}} \tag{(\star)}$$

Given a base case for this recurrence, we can solve it and find the values of $P_n(k)$, as desired. The base case for this recurrence is derived from the two cases we ignored in our original analysis: when the left or right subtree of the tree t' that resulted after the node addition were empty, or in other words, in the cases k = 0 and k = n. By an analysis similar to the one that brought us to the above solution, we find that the following two equations must hold on the boundary:

$$\frac{C_0 C_{n-1}}{C_n} (1 - P_n(0)) = \frac{C_0 C_n}{C_{n+1}} \qquad \qquad \frac{C_{n-1} C_0}{C_n} P_n(n-1) = \frac{C_n C_0}{C_{n+1}}$$

538 539

506 507

512 513

514

515

517 518 519

520

521 522

524 525 526

527

532

533

534

535

Intuitively, these equations hold because there is exactly one way to reach a tree with left/right split (0, n) or (n, 0): by having a tree with split (0, n - 1), and (n - 1, 0), and going to the right and left, respectively. Solving, this yields the base case:

$$P_n(0) = 1 - \frac{C_n^2}{C_{n-1}C_{n+1}}$$
(**)

Using (\star) and ($\star\star$), we can easily compute $P_n(k)$ for $0 \le k \le n-1$. Through some serious algebraic simplification using the combinatorial fact $\frac{C_n}{C_{n+1}} = \frac{n+2}{2(2n+1)}$, we arrive at the equations:

$$P_n(0) = \frac{3}{(n+1)(2n+1)} \qquad P_n(k) = \frac{2n-2k-1}{n-k+1} \left(\frac{n+2}{2n+1} - P_n(k-1)\frac{k+1}{2k-1}\right)$$

Correctness. While the above discussion hopefully conveys intuition, it does not constitute a proof. To derive the equations above, we chose a generation scheme—pick holes to fill via a random walk down the graph—and inferred constraints based on what must be true for iterating that process give a uniform distribution over trees of every size. But this by no means proves that using a hole-weighting function that picks holes by a random walk using the probabilities $P_n(k)$ *must* induce the uniform distribution! To prove this, we need to be a bit more formal about our calculations with probabilities.

We begin by defining a random function called add. When given a tree, add takes a random walk down it by making independent left/right choices with our probabilities $P_n(k)$, and inserts a Node with Children children in place of the leaf at the bottom of its path. Formally, we define

add(Leaf) = Node Leaf Leaf $add(Node l r) = \begin{cases} Node add(l) r & with probability P_n(|l|) \\ Node l add(r) & with probability 1 - P_n(|l|) \end{cases}$

We then define the formal analogue of our Holey uniform generator as a sequence of random variables T_n defined³ by iterating the add function.

$$T_0 = \delta_{\text{Leaf}} \qquad \qquad T_{n+1} = \text{add}(T_n)$$

By a routine induction we can see that the add function always sends trees of size n to trees of size n + 1, and so the trees T_n have support in the set of trees of size n, which we denote Tree_n.

Before prove uniformity, we need a lemma about the way the add function "balances" probabilities between different trees. The proof can be found in the Appendix.

LEMMA 3.1. For all
$$n \ge 0$$
 and all t of size $n + 1$, we have $\sum_{t' \in Tree_n} \mathbb{P}(add(t') = t) = \frac{C_n}{C_{n+1}}$

The lemma must hold in order to show that, in aggregate, the add function behaves $\mathbb{P}(\text{add}(t') = t) = \frac{1}{C_{n+1}}$: that every tree *t*' of size *n* has an equal chance of getting to any tree of size *n* + 1.

Now we can prove that the random variables T_n are in fact uniformly distributed over the trees of size n:

THEOREM 3.2. For all $n \ge 0$ and all t of size n, $\mathbb{P}(T_n=t) = \frac{1}{C_n}$

PROOF. The proof proceeds by induction on n. The base case is trivial, since there is only one tree of size 0, namely Leaf. For the inductive step, let t be a tree of size n + 1. Then, unrolling definitions,

$$\mathbb{P}(T_{n+1}=t) = \mathbb{P}(\mathrm{add}(T_n)=t)$$

587 588

585 586

543 544 545

546

558

559

560

561

562

563 564 565

566

567 568 569

570

571

572

573 574 575

576

577

578

579 580

 $^{{}^{3}\}delta_{\mathsf{Leaf}}$ is the "delta" random variable with law $P(\delta_{\mathsf{Leaf}} = \mathsf{Leaf}) = 1$

591

608 609

Because the events $\{T_n = t'\}_{t' \in \text{Tree}_n}$ are disjoint, we have that

$$\mathbb{P}(\mathrm{add}(T_n)=t) = \sum_{t' \in \mathrm{Tree}_n} \mathbb{P}(T_n=t', \mathrm{add}(t')=t)$$

Because the randomness in T_n and the add function is independent, we have

$$\sum_{t' \in \text{Tree}_n} \mathbb{P}(T_n = t', \text{add}(t') = t) = \sum_{t' \in \text{Tree}_n} \mathbb{P}(T_n = t') \cdot \mathbb{P}(\text{add}(t') = t)$$

By the induction hypothesis, $P(T_n = t') = \frac{1}{C_n}$, and so

$$\sum_{t' \in \operatorname{Tree}_n} \mathbb{P}(T_n = t') \cdot \mathbb{P}(\operatorname{add}(t') = t) = \sum_{t' \in \operatorname{Tree}_n} \frac{1}{C_n} \cdot \mathbb{P}(\operatorname{add}(t') = t)$$
$$= \frac{1}{C_n} \sum_{t' \in \operatorname{Tree}} \mathbb{P}(\operatorname{add}(t') = t).$$

But by Lemma 3.1, $\sum_{t' \in \text{Tree}_n} \mathbb{P}(\text{add}(t')=t) = \frac{C_n}{C_{n+1}}$, and so we arrive at:

$$\frac{1}{C_n} \sum_{t' \in \text{Tree}_n} \mathbb{P}(\text{add}(t')=t) = \frac{1}{C_n} \frac{C_n}{C_{n+1}} = \frac{1}{C_{n+1}}$$

Stringing these equalities all together, we obtain $\mathbb{P}(T_{n+1}=t) = \frac{1}{C_{n+1}}$, as desired.

Implementation. Now that we know it's correct, there are a few things to note about our solution to the uniform generation problem for binary trees. The first is that, in principle, these numbers need only be computed once! While there are $O(n^2)$ probabilities required to generate a tree of size *n*, the same random walk probabilities can be used to generate any kind of binary tree of any size less than or equal to *n*, forever. This is incredibly convenient for using this distribution in practice: the combinatorics only need to be done once, and then can be re-used for any number of generation runs, in any number of tests, for any binary tree data type.

The second thing to remark is that the assumptions that we made in deriving these probabilities— 617 uniform at every step, and that holes are chosen by a random walk from root to leaf-are not 618 only simplifying assumptions that helped us derive the solution, but they also lend themselves 619 nicely to a simple implementation of the HoleWeighting corresponding to the uniform distribution. 620 Given a program to compute the probabilities $P_n(k)$ (Figure 8), we use the fact that each step 621 in the random walks are independent to compute the probability of a given hole being filled by 622 multiplying out the probabilities of walking down the path to that particular hole. We can then 623 use these hole probabilities to compute the HoleWeighting function for the uniform distribution by 624 simply enumerating the holes in a tree and computing their probabilities. 625

```
calcProbs :: HTree -> Hole -> Rational
626
         calcProbs HoleLeaf Here = 1
627
         calcProbs t@(HNode l _) (L h) = (leftProbs (size t) !! (size l)) * (calcProbs l h)
628
         calcProbs t@(HNode l r) (R h) = (1 - ((leftProbs (size t) !! (size l)))) * (calcProbs r h)
629
         calcProbs DoneLeaf _ = error "Impossible: can't walk down to a done."
630
         calcProbs _ _ = undefined
631
632
         uniform :: HoleWeighting
633
         uniform t = let hs = holes t in zip (weightify $ map (calcProbs t) hs) hs
634
         With the HoleWeighting in hand, we can an plug it into our Holey generator for the UTree type, and
635
```

read off uniformly-at-random trees to our heart's content.

636 637

```
leftProbs :: Int -> [Ratio Integer]
leftProbs n = take n $ snd <$> iterate go (1,p0)
  where
    n' = toInteger n
    p0 = 3 \% ((n' + 1) * (2 * n' + 1))
    go (k,pk_pred) =
           let k' = toInteger k in
           let a = (2 * n' - 2 * k' - 1) \% (n' - k' + 1) in
           let b = (n' + 2) % (2 * n' + 1) in
           let c = (k' + 1) \% (2 * k' - 1) in
           let pk = 1 - a * (b - c * pk_pred) in
           (k+1,pk)
                        Fig. 8. Code to compute the random walk probabilities.
                                 800
                                 700
                                 600
                                 500
                                 400
                                 300
                                 20
                                 10
                                                              NUNNILNILNILNILNILNILNILNILNILNILNIL
```

Fig. 9. Frequencies of size-4 trees in a draw of 10,000 from the uniform distribution. Compare to Figure 6.

Figure 9 shows the frequencies of all size-4 trees over a draw of 10,000 from the generator recursively genUTree uniform. In expectation, one should find $y = \frac{10,000}{C_4} \approx 714$ of each of the $C_4 = 14$ trees. Of course, estimated probabilities will vary between draws, but we can see that all of the empirical frequencies deviate only slightly from this line, which is drawn in red through the top of the chart.

It's worth stepping back to consider what we've demonstrated here. Global control of the choices made during generation has given us complete access to shape the underlying distribution. This mechanism is powerful enough to encode combinatorially complex distributions like the uniform distribution over fixed sizes, simply by weighting which holes to fill.

678 4 GENERATING HOLEY GENERATORS

We've established that Holey generators give powerful control over distributions, but they can't yet generate interesting structures—so far, they have really only been able to produce unlabeled trees. In this section, we show how to *generate holey generators*, reintroducing the monadic power of classic QuickCheck generators without giving up the control we fought so hard to obtain.

Decorating the Trees. The holeyUTree generator from Section 2 is rather bare. Indeed, it is boringly self-similar, defining an infinite tree of generators that all generate simple UNodes. What we need is

Anon.

a way to *decorate* that tree with data. We can attempt to do this manually in a couple of differentways:

```
689
         data Tree a = Leaf | Node (Tree a) a (Tree a) deriving (Eq, Ord, Show)
690
         badGenHoleyTree1 :: Holey (Tree Int)
691
         badGenHoleyTree1 = Leaf `orFill` (Node <$> badGenHoleyTree1 <*> pure 0 <*> badGenHoleyTree1)
692
         badGenHoleyTree2 :: Holey (Tree Int)
693
         badGenHoleyTree2 =
694
           Leaf `orFill`
695
             (Node <$> (Node <$> leaf <*> pure 1 <*> leaf)
696
                    <*> pure 3
697
                    <*> (Node <$> leaf <*> pure 5 <*> leaf))
698
           where
699
             leaf = pure Leaf
```

The first generator technically produces a labeled tree, but all of the labels are 0, so it's not good for much. The second is a bit more interesting, but it bottoms out after a few levels because every label needs to be written in manually. However, there's a good idea hiding here: if we had a way of building holey generators with labels already embedded inside, we could sample shapes from those trees without an issue!

To further illustrate this point, consider this holey generator that produces trees whose labels increase with depth:

```
incHoleyTree :: Int -> Holey (Tree Int)
incHoleyTree k =
  Leaf `orFill` (Node <$> incHoleyTree (k + 1) <*> pure k <*> incHoleyTree (k + 1))
```

⁷¹¹ Sampling from incHoleyTree 1 >>= recursively uniform with size 3 would produce trees like

```
Node Leaf 1 (Node (Node Leaf 3 Leaf) 2 Leaf) and
Node (Node Leaf 2 Leaf) 1 (Node Leaf 2 Leaf)
```

with a nice uniform distribution over their shapes! The key here is that incHoleyTree 1 represents an infinite tree of *hypothetical* nodes in a Holey structure that will eventually produce a tree via the hole-filling procedure from Section 2. Each node is hypothetical because recursively might choose to not expand that hole, leaving only a Leaf. But if the procedure *does* expand the node, the label that will appear in the node has already been chosen. This process is illustrated in Figure 10. All we need now is to replace these silly deterministic algorithms with random ones.

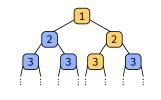


Fig. 10. A single binary tree, cho-

sen from an infinite Holey struc-

Of course, we know how to do this—we can just use classic QuickCheck! This program in QuickCheck's Gen monad randomly generates a Holey generator: genHoleyTree :: Gen (Holey (Tree Int))

```
genHoleyTree = do
  x <- arbitrary
  l <- genHoleyTree
  r <- genHoleyTree
  return (Leaf `orFill` (Node <$> l <*> pure x <*> r))
```

This function works just like the deterministic algorithm above, but it uses monadic sequencing to thread randomness through the program. This generator works just like incHoleyTree, but instead of incrementing the decorated labels down the tree it samples a new one each time using arbitrary. Every random seed gives a different holey generator with a different set of labels, and shapes can be sampled from that tree as desired.

734 735

700

706

707

708

709

710

712

713

714

715

716

717

718

719

720

721

722

723

724

725

726

727

728

729

730

731

732

733

ture.

Now we can use genHoleyTree to get a distribution over labeled trees that is uniform over their
 shapes, we first run genHoleyTree and then we fill holes with recursively:

```
genTree :: Gen (Tree Int)
genTree = genHoleyTree >>= recursively uniform
```

What have we gained?. Before continuing, let's reflect on the many benefits of layering Gen and Holey.

A Cleanly Staged Interface. The type Gen (Holey a) is really a staged approach to generation. The first stage of generation controls the labels that might be in the tree, and the second controls the shapes of the actual trees generated. This is quite a natural interface to work with. Since these generators ultimately live in the usual Gen monad, they are entirely compatible with existing QuickCheck generators. Furthermore, by separating the random generation of labels from the recursive expansion procedure, it is relatively difficult to "get it wrong." Structure is handled by the Holey abstraction, labels are handled by Gen, and the two are only interleaved at the last moment. Additionally, staging generation like this can lead to efficiency improvements. If a variety of shapes is deemed more important than a variety of labels, the tester can sample a single Holey a and use it to sample many different shapes of trees.

Distributional Control. This was illustrated above—it is easy to see that the distribution of decorated trees is exactly the same as the one that we got from genHoleyUTree. We'll need to relax this control a bit when preconditions come into play, but in many cases generating a holey generator gives the same level of control that was provided by the original abstraction discussed in Section 2.

Size Control. The way that generators like this are staged also makes size control a joy. A holey generator like genHoleyTree really has two sizes that one might care about. The first is the size of the labels in the tree—the range that they are chosen from—which is controlled by sized on the first line of the generator. The second is the size of of the tree itself, which as we know is controlled by Gen's size parameter when recursively is called. At first, it would seem that controlling both of these sizes with the same size parameter is a poor choice. Should we make one an explicit argument to the generator?

Actually, there is no need! Since generation of labels happens before generation of trees, we can leverage the holey generator's staging to stage the sizes too. Take a look at a modified version of genBST:

```
genBSTResize :: Gen (Tree Int)
genBSTResize = do
g <- resize 30 genHoleyBST
resize 5 (recursively uniform g)
```

773 We call QuickCheck's resize function twice to resize the two different aspects of BST size!

Enforcing Preconditions. Finally, we arrive at generators that enforce preconditions. The ones
 we present here, for BSTs and for binary heaps, are scarcely more complicated than genHoleyTree,
 but they are quite a bit more interesting and useful.

Our generator for BSTs follows the same strategy that testers use in classic QuickCheck, tracking the minimum and maximum labels allowed in each subtree:

```
779 genHoleyBST :: Gen (Holey (Tree Int))
780 genHoleyBST = sized (\n -> aux (-n, n))
781 where
782 aux (lo, hi) | lo > hi = return (pure Leaf)
783 aux (lo, hi) = do
784
```

785	x <- choose (lo, hi)
786	l <- aux (lo, x - 1)
787	r <- aux (x + 1, hi)
788	return (Leaf `orFill` (Node <\$> l <*> pure x <*> r))

The labels in this tree are constrained by the bounds that are passed from one recursive call to the next, and the tree is forced to "bottom out" with a Leaf if the range for the given subtree is empty. Similarly, this generator for binary heaps ensures ordering from the top to the bottom of the tree:

```
792
         genHoleyHeap :: Gen (Holey (Tree Int))
793
         genHoleyHeap = sized aux
794
           where
795
              aux hi | hi <= 0 = return (pure Leaf)
796
              aux hi = do
797
                x <- choose (0, hi)
798
                1 <- aux x
                r <- aux x
799
                return (Leaf `orFill` (Node <$> 1 <*> pure x <*> r))
800
```

We can run these holey generator generators just like genHoleyTree, either with fancy staged sizing or by simply inheriting QuickCheck's size control.

```
genBST :: Gen (Tree Int)
genBST = genHoleyBST >>= recursively uniform
```

801

802

803

804

805

833

The distribution of this generator, shown in Figure 11 806 has a great variety of shapes, but it isn't exactly uniform. 807 This is a side-effect of the BST invariant that the gener-808 ator is required to enforce. You see, while genHoleyTree 809 produces infinite trees of hypothetical labels, genHoleyBST 810 gives finite trees. This is obvious from a simple count-811 ing argument-BSTs do not allow duplicate elements 812 and the initial range is finite, therefore the hypothet-813 ical tree must also be finite-but the mechanics of ex-814 actly what happens is interesting. We'll use Figure 12 815 as an example. If we assume that 10 = 1 (i.e., we are in 816 a subtree where 1 is the smallest valid label), then there 817

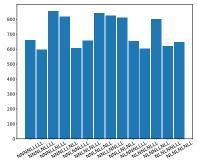


Fig. 11. Frequency of each of the size-4 shapes of BSTs in a draw of 10,000 using the uniform hole weighting.

are no valid labels to the left of 1 nor are there any to the right of 3. Accordingly, the branches of the Holey generator are cut off at those points, meaning that those parts of the tree will never be expanded to a Node.

What does any of this have to do with uniformity? Well, in the 821 pathological case where the hypothetical tree has *n* labels and we 822 want a tree of size *n*, there is only one tree to choose! So clearly 823 there is no way to get a uniform distribution there. As the number 824 of nodes in the tree increases things get much better, but recall 825 from Section 3 that our uniformity argument still assumes that any 826 node can be expanded to yield a new node with two children (this 827 is how we get to C_n as the number of total trees of size *n*). If that 828 is not true for some nodes, then the uniformity argument cannot 829 continue to hold in general. 830

This sounds unfortunate, but it is not the end of the world. If the range of labels allowed in the tree is sufficiently large, then the

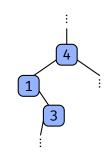


Fig. 12. A Holey generator for BSTs, pruned to enforce the invariant (assumes lo = 1).

tree will be as good as infinite from the perspective of hole-filling. After all, filling n holes can't possibly explore more than n nodes deep in the hypothetical tree.

Additionally, while properties like uniformity suffer a bit from the addition of precondition 836 constraints, your size almost certainly does not. This is because of the way hole-filling works: 837 recursively tries to fill the appropriate number of holes no matter what, even if those holes are 838 in unexpected places. If one part of the tree gets stuck due to a constraint, the rest of the size is 839 allocated to another part of the tree without issue. The only potential problem arises if there are 840 simply not enough nodes available in the hypothetical Holey tree, but this is rare. In our experiments, 841 we found that as long as the range of potential labels is at least $\frac{3}{2}$ the total number of desired nodes, 842 the tree will be large enough to avoid worries. Since such a tight bound would lead to distributional 843 issues, there is no reason to cut it that close. 844

We've successfully extended the Holey framework to generate the kinds of binary trees with invariants that occur in actual testing scenarios. These generators give the user fine control over their size and shape distributions, but does any of this actually help with testing? Yes, in fact it does, as we shall see next.

⁸⁵⁰ 5 PUTTING IT INTO PRACTICE

To find out how holey generators perform in a realistic testing scenario, we needed a case study with many properties to experiment with. We found one in *How to Specify It!* [11], a tutorial on property-based testing that uses binary search trees as its running example, with all the code available online [10]. In this case, the trees represent finite maps, so contain both keys and values; the implementation itself is small but not trivial, consisting of 62 non-blank non-comment lines of Haskell code, with the following API:

```
      858
      find
      ::
      Ord
      k \Rightarrow k \rightarrow
      BST
      k \lor \rightarrow
      Maybe v

      859
      nil
      ::
      BST
      k \lor
      k \lor

      860
      insert
      ::
      Ord
      k \Rightarrow k \rightarrow
      v \rightarrow
      BST
      k \lor

      860
      delete
      ::
      Ord
      k \Rightarrow k \rightarrow
      v \rightarrow
      BST
      k \lor
      v \rightarrow
      BST
      k \lor

      861
      union
      ::
      Ord
      k \Rightarrow
      BST
      k \lor
      v \rightarrow
      BST
      k \lor

      862
      ...
      ...
      ...
      BST
      k \lor
      v \rightarrow
      BST
      k \lor
```

A Case Study with a Wealth of Properties. The code is accompanied by a test-suite of 49 863 properties from the paper-testing that each operation preserves the invariant, that expected 864 postconditions hold, that various algebraic laws are satisfied, that behavior is consistent with a 865 'reference implementation' using lists of key-value pairs, and so on. The repository also includes 31 866 properties generated by QuickSpec [21], of which 11 duplicate properties presented in the paper. 867 Seven properties in the paper quantify over pairs of equivalent trees (containing the same keys and 868 values), which require a special generator⁴; we discard these and all duplicate properties, resulting 869 in 57 different properties that we can use to evaluate binary tree generators. 870

The repository also contains eight buggy versions of the implementation, with bugs ranging from blatant (insert discards the tree it is passed, always returning a tree with a single node) to more subtle (when taking a union of trees with some keys in common, the specification says that values from the left argument should be preferred, but the buggy implementation does not do so consistently). We evaluate generators by measuring the *average number of tests needed to provoke failure*, for every failing property. In each case we took this average over 1,000 failing runs of QuickCheck, which translates into up to 200,000 tests per property (to find 1,000 counterexamples).

882

 ⁴Since two independently generated trees are highly unlikely to be equivalent, then we must generate such pairs of trees
 ⁴Since two independently generating one of the pair, extracting its keys and values, and then generating the other tree by
 ⁸⁰choosing one of those keys to be at the root, splitting the keys and values into those for each subtree, and then generating
 ⁸¹the subtrees by the same method.

We ran a very large number of tests of *non-failing* properties, so it is very unlikely that we misseda potential failure.

Three Approaches to Generation. In all our tests, we generated *keys* in the range 0 to *size*, where
 size is the QuickCheck size parameter. Thus there are *size* + 1 possible keys, and when *size* is small,
 two independently generated keys are quite likely to be equal, while, when *size* is large, this is
 unlikely.

API-based Generation. The How to Specify It! experiment originally used the following tree generator, which inserts a random list of keys and values into the empty tree:

```
instance Arbitrary Tree where
arbitrary = do kvs <- arbitrary :: Gen [(Key,Val)]
return $ foldr (uncurry insert) nil kvs</pre>
```

We call this an 'API-based' generator, because it uses the API under test to generate test cases; this kind of generator is simple to write, and has the merit that generated trees are guaranteed to satisfy the invariant—provided insert is correct. There is a risk that testing may be incomplete, though, if some trees cannot be built at all using insert alone.

Using this generator we found 122 failing bug/property combinations; every bug provoked many properties to fail, ranging from 9 to 23 depending on the bug. Every bug can be found with fewer than 10 random tests *using the right property*—but this is a bit like saying that a bug is easy to provoke once you know the right test to run; it's true, but not useful. It is not obvious in advance which property will be most effective at finding each bug.

Not all failures are found fast, though. To give us an idea of how well the generator worked overall, we computed the *total* number of tests needed (on average) to falsify *all* failing bug/property combinations (see Figure 13). We also looked at the *hardest* properties to falsify: the three hardest all involved a buggy delete, and they were (in order):

```
909 prop_DeleteDelete k k' t = delete k (delete k' t) =~= delete k' (delete k t)
910 prop_DeletePost k t k' = find k' (delete k t) === if k==k' then Nothing else find k' t
911 prop_qs_24 k t t' = delete k (union (delete k t) t') ==== delete k (union t t')
```

The very hardest of these, propDeleteDelete, required over 190 random tests to find a counterexample,
 on average.

Classic Generation. Next we replaced the generator with one in the classic style, very like genBST
 on page 2, except that we generate keys in the range 0... size, and of course we also generate a
 random value in each node. As on page 2, we control tree size by halving the size bound in each
 recursion, and we favor branches over leaves by a ratio of 5-to-1.

The first surprise was that we 919 found four more failures! Recall that 920 the most blatant bug causes insert 921 to return a single-node tree, no mat-922 ter its arguments. When this version 923 of insert is used in the API-based 924 generator, it causes every generated 925 tree to consist of only zero or one 926 nodes, so properties that only fail for 927 larger trees cannot be falsified. This 928 is a graphic illustration of the risks of 929 API-based generators. 930

Method	Total cost	Worst property
Original API-based	1607	193
Classic	1345	135
Holey	1075	103
Tuned API-based	1260	155
Tuned Classic	1006	96

Fig. 13. The holey generator competes with the others in terms of average number of tests needed to provoke all failures, and the failure of the most difficult property. Smaller is better.

931

890 891

892

893

894

933 934

935

936

952

953

954

955

956

957

958

959

960

961 962

963

970

971

972

973

974

975

976

977

978

As well as finding more failures, the classic generator did so at lower total cost (Figure 13); the same three properties were hardest to falsify, but fewer tests were needed to do so.

Holey Generation. Finally, we implemented a holey version of the generator. First we wrote an auxiliary

```
holeyTree :: Int -> Int -> Gen (Holey Tree)
```

very like aux in the definition of genHoleyBST on page 17; holeyTree lo hi chooses keys randomly
(consistently with the invariant), and returns a Holey Tree that can be filled to obtain a tree of any
size from 0 to hi-lo+1 (because there are hi-lo+1 possible keys). It remains to decide what size of
tree to generate.

It might be tempting to generate trees with exactly *size* nodes, but this would be a mistake, because then properties with *two* trees as arguments would only be tested with arguments of the same size. Instead it's customary to treat the size parameter as a *bound*, so that the values generated at *size* + 1 are a superset of those generated at *size*. We achieve this by choosing the tree size uniformly in the range $0 \dots size$:

```
947instance Arbitrary Tree where948arbitrary = sized $ \n -> do949ht <- holeyTree 0 n</td>950treeSize <- choose (0,n+1) -- OBS! n+1 different keys</td>951resize treeSize (recursively uniform ht)
```

This results in a nice variety of test data, including small trees with keys drawn from a small set, small trees with keys drawn from a large set, and even trees containing every possible key.

Repeating our measurements, we found that the holey generator found all the failures at an even lower total cost, and falsified the hardest property (still the same one) in little more than half the number of tests we started with (Figure 13). These improvements are useful, if not dramatic. The second- and third-hardest properties to falsify are actually different in this case: they test the same bug in delete as before.⁵

```
prop_qs_27 t k t' = union t (delete k (union t t')) ==== union t (delete k t')
prop_qs_30 k t t' = union (delete k (union t t')) t ==== union t (delete k t')
```

Tuning. One may wonder *why* this bug in delete is harder to find, and inspecting a generated counterexample provides a clue:

```
964
965
*BSTSpec> quickCheck prop_DeleteDelete
965
*** Failed! Falsified (after 2 tests):
966
Key 0
967
Key 1
968
Branch (Branch Leaf (Key 0) 0 Leaf) (Key 1) (-1) Leaf
969
[] /= [(Key 0,0)]
```

Recall that prop_DeleteDelete tests that deleting keys in either order yields the same result; in this case, because a comparison is the wrong way around, the buggy delete only works at the root of the tree. As a result, if we try to delete Key Ø first, then it is not deleted. To falsify the property, we need to choose two different keys, both present in the tree, with one of them located at the root.

What is the probability that a randomly chosen key is present in a generated tree? We can measure this and find that, for the holey generator, it is 50%. This makes sense: we chose the tree size uniformly in the range 0 to the maximum, so on average a generated tree contains half the possible keys. But for the API-based generator, the probability is 36%, and for the classic generator

⁵ These properties are not equivalent since union is not commutative.



Fig. 14. The "tuned classic" generator: performance vs "holey" on the hardest properties, and distribution of generated tree sizes.

it is only 29%. Thus these generators may perform worse for tests involving delete, simply because they test deletion of a key that is not present in the tree more of the time.

With this in mind, we can *tune* the other two generators to generate larger trees, so that a random key is more likely to be present. Since tests in which a key is present in a tree, and is not present in a tree, are arguably equally important, we aim for a 50% presence-probability.⁶ For the API-based generator, one might have expected it to generate trees containing half the keys already, since it inserts a random list of keys and values, and QuickCheck generates lists with a length chosen 1000 uniformly from 0... size. However, since the keys in the list are chosen independently, then some 1001 are duplicates, and do not contribute to the final tree size. We can tune this generator by increasing 1002 the lengths of the lists, and we discovered empirically that lists $\frac{5}{4}$ longer resulted in trees containing 1003 half the keys on average. 1004

The classic generator is a bit harder to tune. We can (a) reduce the size bound by a smaller factor 1005 in each recursion, instead of dividing by 2, and (b) weight branch nodes more highly. We discovered 1006 empirically that we needed to do both: we removed the size bound altogether, and weighted branch 1007 nodes 7× higher than leaves, and by so doing achieved a membership-probability of 48.4%, which 1008 was the best we could do. 1009

Tuning did result in better performance (Figure 13), and indeed the tuned classic generator 1010 exhibits a slightly lower total cost, and a slightly better worst-property cost, than the holey generator. 1011 However, the picture is not clear-cut: if we look at the five hardest properties to falsify (now the same 1012 ones for both generators), then we see that while tuning has much improved the classic generator's 1013 performance for the two previously-hardest properties, it has also worsened it significantly for the 1014 three next hardest. Moreover, while the *average* tree size is now about right, the *distribution* of tree 1015 sizes is still skewed towards either empty or larger trees (Figure 14); this may explain the poorer 1016 performance on three of the harder properties, since in a larger tree, a random key that is present 1017 is less likely to be at the root. 1018

Lessons. What have we learned? Firstly, that the natural way to write a holey generator resulted in 1020 better performance than the natural way to write either an API-based or classic generator. Secondly, 1021

1029

1019

991

992 993

994

995

996

997

998

¹⁰²² ⁶The reader may feel it is less important to test delete often with keys that are not present in the tree, but consider insert: 1023 both inserting a new key, and updating the value associated with an existing key, are important cases. If you are tempted to suggest using different distributions to test insert and delete, be aware that some properties call both functions with 1024 the same key. Likewise, the reader may wonder whether we should generate keys from trees, instead of independently, by 1025 choosing one of the keys in the tree. But consider that some properties are parameterised on a key and two trees-which 1026 tree should one choose a key from in such cases? Customizing generation for each property leads to ad hoc decisions and 1027 complexity, and consequently risks errors which reduce the effectiveness of testing, and are hard to discover-this way lies madness! We prefer to focus on making generation work well for all the properties we write. 1028

Anon.

while it is *possible* to tune a classic generator to get comparable fault-finding power, it is quite painful to do so because the effect of tweaking each parameter is unpredictable; one is reduced to performing trial-and-error experiments to see if the goal is achieved. This process is fraught, and may be difficult for non-experts. By contrast, it is much easier to specify the desired outcome with holey generators, making them more accessible for average users.

6 RELATED WORK

1035

1036

1038

1040

1041

1042

1043

1044

Generator tuning and distributional control have been topics of interest to the testing community for some time now. Here are some good ideas that are related to ours.

FEAT and Friends. As discussed in the introduction, FEAT [5] is *almost* a solution to the problem of local distributional control. A FEAT enumerator can generate interesting structures with whatever size and shape distribution the programmer desires, but it cannot do so efficiently under complex semantic constraints. In the next section, we discuss potential ways to bring FEAT in the fold, combining it with the ideas we present here, but for now it is not quite what we're after.

However, FEAT is not the only tool that gives attractive, global distributional control. Rather than rely on a correct-by-construction generators, [2] use a backtracking scheme that narrows a generator's distribution, avoiding values that fall outside of an executable constraint. This technique is made surprisingly efficient with the help of Haskell's laziness, but fundamentally this approach can still run into trouble when constraints are particularly *sparse* (i.e., when few values satisfy them relative to the total number of values). In those cases, a manual generator, tuned using our techniques, is preferable.

1052 Derived Generators. Distributional properties like size and shape often require manual tuning 1053 to get just right, but some properties can be enforced automatically with the help of some pre-1054 computation. The DRAGEN tool uses metaprogramming to automatically derive generators for 1055 algebraic data types, which ensure that the constructors in the data type being generated appear 1056 at a predetermined rate [18]. For example, a DRAGEN generator for a tree with multiple Node 1057 constructors can be derived to ensure a particular ratio between Node1 and Node2. A related tool 1058 gives similar control over any algebraic data type defined in the "à la carte" tradition [17]. These 1059 automatically derived generators are quite impressive, but as with FEAT and its ilk, they cannot 1060 express generators that enforce complex preconditions. 1061

Automatic Distributional Control. While we focus on manually tuned generators in this discussion,
 there is a myriad of automatic approaches that manipulating a generator's distribution. Tools exist
 that guide test distributions using code coverage [12, 23], a variety of optimization functions [13],
 common examples [22], and even machine learning[8, 19]. Many of these approaches still ultimately
 rely on local tuning, which makes certain distributions more difficult to obtain than others, but
 in specific use-cases these tools are sometimes the best option for low-effort high-reward test
 generation.

1070 7 CONCLUSIONS AND FUTURE WORK

What have we learned? In Section 1, we learned that the current state of the art for QuickCheck generators gives inadequate control to the user, even in the well-studied case of binary-tree data structures. In Section 2, we learned how to achieve better control in the setting of unlabeled binary trees with the help of Holey trees. We took a detour though the combinatorics of uniform generation in Section 3 to demonstrate the flexibility our abstraction. Our technical contributions concluded in Section 4, where we found that a staged approach—generating Holey generators—allows us to capture binary-tree-based data structures with invariants. Finally, in Section 5 we presented a case

1078

- study based on *How To Specify It!* that shows that holey generators compare favorably even withcarefully-tuned classic ones.
- ¹⁰⁸¹ To wrap up, let's look at where we might go from here.

Alternative Abstractions. We considered some other choices when defining our generator ab straction; while we think that the current presentation is best for current purposes, we plan to
 explore other options moving forward.

One interesting alternative is a different definition of Holey:

```
      1087
      data Holey a where

      Pure :: a -> Holey a

      1088
      (:*:) :: Holey (a -> b) -> Holey a -> Holey b

      1089
      OrFill :: a -> Holey a -> Holey a
```

This is essentially the *free applicative* [1] with an extra operation for delimiting recursion, and it 1091 is similar to existing approaches that use a free applicative structure to connect generators and 1092 parsers [9]. Amazingly, an argument due to Elliott [6] shows that, for our purposes, these definitions 1093 are essentially equivalent! Filling a hole in this symbolic version of Holey corresponds to a symbolic 1094 *derivative* and filling a hole in the state-machine version corresponds to an *automatic derivative*; 1095 moreover, the two operations are implemented with almost exactly the same code. We opted for the 1096 state-machine version presented here because it fit better with our presentation, but we are excited 1097 to work more with the syntactic version and explore further connections between generators and 1098 derivatives. 1099

Another intriguing option is to eschew Holey entirely and generate FEAT generators instead—i.e., 1100 produce something like genFeatBST :: Gen (Enumerate a). Indeed, it seems this should work: FEAT 1101 and Holey both suffer from the same applicative limitations, and wrapping either in Gen gives 1102 considerably more power. However, there seem to be a few reasons to prefer holev generators: they 1103 are both more efficient (FEAT may incur exponential cost when computing the size of a space) and 1104 more consistent (given certain constraints, FEAT will generate a tree that is too small, whereas 1105 Holey will simply choose to fill other holes). Still, FEAT does provide uniform generation of much 1106 more complex types than binary trees, so we plan to explore this avenue as a potential way to 1107 generalize our approach. 1108

Generalizing to More Complex Types. More broadly, we are considering a number of strategies
 that might generalize the approach we discuss in this paper to work beyond binary trees.

First, it's important to understand why our current technique doesn't generalize well. As discussed 1111 in Section 2, to achieve global control, a Holey generator carefully maintains a binary HTree which 1112 matches the structure of the tree it is generating. Attempting to generate ternary-or-larger trees 1113 using this API will necessarily break the synchronization between the internal HTree and the tree 1114 being generated. If the data type being generated has a ternary constructor, the recursive generator 1115 expression g = pure Leaf `orFill` Node `fmap` g <*> g <*> g will internally yield unbalanced HTrees 1116 like HNode (HNode HoleLeaf HoleLeaf) HoleLeaf, as the Holey API attempts to interpret <*>s as binary 1117 nodes. 1118

One potential approach could be to change the HTree type to mirror the constructors of the tree type being generated. This seems technically feasible—Template Haskell or GHC Generics [14, 20] come to mind as a way of constructing a new Holey type from an algebraic data type—but unappealingly ugly. More elegant might be to replace the HTree with a rose tree [16], but then the generator would have less static information to use during generation.

In either case, a larger problem is that it becomes difficult to know how to set hole weights. To see why, consider what it would take to achieve a uniform distributon like the one from Section 3 for general trees. Even for fixed-arity trees, the combinatorial logic we used wouldn't yield an

1127

efficiently-computable formula, and for mixed arity trees, the "uniform at each stage" assumptionbreaks down entirely.

Although these generalizations seem challenging, there are a number of paths forward that seem
 promising. We hope to follow them, and find a unifying abstraction that gives the user fine-grained
 distributional control while generating all of their favorite data types.

1134 APPENDIX

 LEMMA 3.1. For all $n \ge 0$ and all t of size n + 1, we have $\sum_{t' \in Tree_n} \mathbb{P}(add(t') = t) = \frac{C_n}{C_{n+1}}$

PROOF. By induction on *t*. The *t* = Leaf case is vacuous. Suppose $n \ge 1$. Let t = N(l, r), and suppose that |l| = k (and so |r| = n - k.)

First, consider the case where $1 \le k \le n-1$. If l and r both have nonzero size, then there are only two ways to arrive at t by adding a node to a tree t' of size n. Either t' has a left subtree of size k - 1 (and add took the left branch), or t' has a right subtree of size n - k - 1 (and add took the right branch). For any tree of size n with any other split of nodes in its left/right subtrees, P(add(t') = t) = 0. Therefore, denoting by T(a, b) the set of a + b + 1-node trees with left subtrees of size a and right subtrees of size b, we have:

$$\sum_{t' \in \text{Tree}_n} P(\text{add}(t') = t) = \sum_{t' \in T(k-1, n-k)} P(\text{add}(t') = t) + \sum_{t' \in T(k, n-k-1)} P(\text{add}(t') = t)$$

Re-writing t' inside the sums as N(l', r'), and the t as N(l, r), the right hand side of the above is equal to:

$$\sum_{N(l',r')\in T(k-1,n-k)} P(\operatorname{add}(N(l',r')) = N(l,r)) + \sum_{N(l',r')\in T(k,n-k-1)} P(\operatorname{add}(N(l',r')) = N(l,r))$$

Again, most of these terms drop away. On the left side, P(add(N(l', r')) = N(l, r)) = 0 if either $r \neq r'$ or the add goes right: the only way to get to a tree in T(k, n - k) by adding a node to a tree in T(k - 1, n - k) is if you fill on the left, and the right subtrees were the same in the first place. A similar argument goes for the right hand side. Thus, we have:

$$\sum_{N(l',r')\in T(k-1,n-k)} P_n(k-1)P(\mathrm{add}(l')=l)P(r=r') + \sum_{N(l',r')\in T(k,n-k-1)} (1-P_n(k))P(\mathrm{add}(r')=r)P(l=l')$$

Again, yet more terms drop out: the P(r = r') and P(l = l') are zero for $r \neq r'$ and $l \neq l'$, and so we are left with

$$\sum_{\substack{\prime \in \operatorname{Tree}_{k-1}}} P_n(k-1)P(\operatorname{add}(l') = l) + \sum_{\substack{r' \in \operatorname{Tree}_{n-k-1}}} (1 - P_n(k))P(\operatorname{add}(r') = r)$$

¹¹⁶⁵ Pulling out the constants from both sides, we have

$$P_n(k-1)\sum_{l'\in \text{Tree}_{k-1}} P(\text{add}(l') = l) + (1 - P_n(k))\sum_{r'\in \text{Tree}_{n-k-1}} P(\text{add}(r') = r)$$

1169 But by the induction hypothesis,

$$\sum_{\substack{l' \in \text{Tree}_{k-1}}} P(\text{add}(l') = l) = \frac{C_{k-1}}{C_k}$$

1174
1175
$$\sum_{r' \in \text{Tree}_{n-k-1}} P(\text{add}(r') = r) = \frac{C_{n-k-1}}{C_{n-k}}.$$

1177 Substituting in, we have

$$P_n(k-1)\sum_{l'\in \text{Tree}_{k-1}} P(\text{add}(l') = l) + (1 - P_n(k))\sum_{r'\in \text{Tree}_{n-k-1}} P(\text{add}(r') = r)$$

1180 1181 1182

1185 1186 1187

1192 1193 1194

1201

1210

1211

1225

1178 1179

$$= P_n(k-1)\frac{C_{k-1}}{C_k} + (1-P_n(k))\frac{C_{n-k-1}}{C_{n-k}}$$

But, we have picked the $P_n(k)$ to satisfy (\star), the equation from Section 3! Multiplying (\star) through by $\frac{C_n}{C_k C_{n-k}}$ yields

$$P_n(k-1)\frac{C_{k-1}}{C_k} + (1-P_n(k))\frac{C_{n-k-1}}{C_{n-k}} = \frac{C_n}{C_{n+1}}$$

1188 as required.

¹¹⁸⁹ Now consider the case where k = 0 (the k = n case is symmetric). If t has an empty left subtree ¹¹⁹⁰ and a right subtree of size n, then the only trees t' for which P(add(t') = t) are trees of the form ¹¹⁹¹ N(leaf, r'), where |r'| = n - 1. Thus,

$$\sum_{t' \in \text{Tree}_n} P(\text{add}(t') = t) = \sum_{r' \in \text{Tree}_{n-1}} P(\text{add}(N(\text{leaf}, r')) = N(\text{leaf}, r))$$

But just like the last case, add(N(leaf, r')) = N(leaf, r) exactly when add goes right, and add(r') = r. So,

$$\sum_{r'\in\operatorname{Tree}_{n-1}} P(\operatorname{add}(N(\operatorname{leaf},r')) = N(\operatorname{leaf},r)) = \sum_{r'\in\operatorname{Tree}_{n-1}} (1 - P_n(0))P(\operatorname{add}(r') = r)$$
$$= (1 - P_n(0))\sum_{r'\in\operatorname{Tree}_{n-1}} P(\operatorname{add}(r') = r)$$

but by the IH,

$$(1 - P_n(0)) \sum_{r' \in \text{Tree}_{n-1}} P(\text{add}(r') = r) = (1 - P_n(0)) \frac{C_{n-1}}{C_n}.$$

By $(\star\star)$, $1 - P_n(0) = \frac{C_n^2}{C_{n-1}C_{n+1}}$, and so

$$(1 - P_n(0))\frac{C_{n-1}}{C_n} = \frac{C_n^2}{C_{n-1}C_{n+1}}\frac{C_{n-1}}{C_n} = \frac{C_n}{C_{n+1}}$$

as desired.

1212 REFERENCES

- [1] Paolo Capriotti and Ambrus Kaposi. 2014. Free applicative functors. arXiv preprint arXiv:1403.0749 (2014).
- [2] Koen Claessen, Jonas Duregård, and Michal H. Palka. 2015. Generating constrained random data with uniform
 distribution. J. Funct. Program. 25 (2015). https://doi.org/10.1017/S0956796815000143
- [3] Koen Claessen and John Hughes. 2000. QuickCheck: a lightweight tool for random testing of Haskell programs. In Proceedings of the Fifth ACM SIGPLAN International Conference on Functional Programming (ICFP '00), Montreal, Canada, September 18-21, 2000, Martin Odersky and Philip Wadler (Eds.). ACM, Montreal, Canada, 268–279. https: //doi.org/10.1145/351240.351266
- [4] Jonas Duregård, Patrik Jansson, and Meng Wang. 2012. Feat: Functional Enumeration of Algebraic Types. In *Proceedings* of the 2012 Haskell Symposium (Copenhagen, Denmark) (Haskell '12). Association for Computing Machinery, New York, NY, USA, 61āÅŞ72. https://doi.org/10.1145/2364506.2364515
- [5] Jonas Duregård, Patrik Jansson, and Meng Wang. 2012. Feat: Functional Enumeration of Algebraic Types. SIGPLAN Not. 47, 12 (sep 2012), 61âÅŞ72. https://doi.org/10.1145/2430532.2364515
- [6] Conal Elliott. 2021. Symbolic and automatic differentiation of languages. Proceedings of the ACM on Programming
 Languages 5, ICFP (2021), 1–18.

- [7] A. Cayley Esq. 1859. LVIII. On the analytical forms called trees.âĂŞPart II. *The London, Edinburgh, and Dublin Philosophical Magazine and Journal of Science* 18, 121 (1859), 374–378. https://doi.org/10.1080/14786445908642782
 arXiv:https://doi.org/10.1080/14786445908642782
- [8] Patrice Godefroid, Hila Peleg, and Rishabh Singh. 2017. Learn&fuzz: Machine learning for input fuzzing. In 2017 32nd IEEE/ACM International Conference on Automated Software Engineering (ASE). IEEE, 50–59.
- [9] Harrison Goldstein and Benjamin C. Pierce. 2022. Parsing Randomness: Unifying and Differentiating Parsers and
 Random Generators. arXiv:2203.00652 [cs.PL]
- [10] John Hughes. 2019. The code used in How to Specify It! https://github.com/rjmh/how-to-specify-it. (2019).
- [11] John Hughes. 2019. How to Specify It! 20th International Symposium on Trends in Functional Programming (2019).
- [12] Leonidas Lampropoulos, Michael Hicks, and Benjamin C. Pierce. 2019. Coverage guided, property based testing.
 PACMPL 3, OOPSLA (2019), 181:1–181:29. https://doi.org/10.1145/3360607
- [13] Andreas Löscher and Konstantinos Sagonas. 2017. Targeted Property-Based Testing. In *Proceedings of the 26th ACM SIGSOFT International Symposium on Software Testing and Analysis* (Santa Barbara, CA, USA) (*ISSTA 2017*). Association for Computing Machinery, New York, NY, USA, 46àÅŞ56. https://doi.org/10.1145/3092703.3092711
- [14] José Pedro Magalhães, Atze Dijkstra, Johan Jeuring, and Andres Löh. 2010. A Generic Deriving Mechanism for Haskell.
 In Proceedings of the Third ACM Haskell Symposium on Haskell (Baltimore, Maryland, USA) (Haskell '10). Association for Computing Machinery, New York, NY, USA, 37âĂŞ48. https://doi.org/10.1145/1863523.1863529
- [15] Conor McBride and Ross Paterson. 2008. Applicative programming with effects. *Journal of functional programming* 18, 1 (2008), 1–13.
- 1242 [16] Lambert Meertens. 1988. First steps toward the theory of rose trees. In IFIP Working Group 2.1.
- [17] Agustín Mista and Alejandro Russo. 2019. Deriving compositional random generators. In *Proceedings of the 31st Symposium on Implementation and Application of Functional Languages*. 1–12.
- [18] Agustín Mista, Alejandro Russo, and John Hughes. 2018. Branching processes for QuickCheck generators. In *Proceedings* of the 11th ACM SIGPLAN International Symposium on Haskell, Haskell@ICFP 2018, St. Louis, MO, USA, September 27-17,
 2018, Nicolas Wu (Ed.). ACM, 1–13. https://doi.org/10.1145/3242744.3242747
- [19] Sameer Reddy, Caroline Lemieux, Rohan Padhye, and Koushik Sen. 2020. Quickly generating diverse valid test inputs
 with reinforcement learning. In *ICSE '20: 42nd International Conference on Software Engineering, Seoul, South Korea, 27 June 19 July, 2020*, Gregg Rothermel and Doo-Hwan Bae (Eds.). ACM, 1410–1421. https://doi.org/10.1145/3377811.
- [20] Tim Sheard and Simon Peyton Jones. 2002. Template Meta-Programming for Haskell. In *Proceedings of the 2002 ACM SIGPLAN Workshop on Haskell* (Pittsburgh, Pennsylvania) (*Haskell '02*). Association for Computing Machinery, New
 York, NY, USA, 1âĂŞ16. https://doi.org/10.1145/581690.581691
- [21] Nicholas Smallbone, Moa Johansson, Koen Claessen, and Maximilian Algehed. 2017. Quick specifications for the busy programmer. *Journal of Functional Programming* 27 (2017).
- [22] Ezekiel Soremekun, Esteban Pavese, Nikolas Havrikov, Lars Grunske, and Andreas Zeller. 2020. Inputs from Hell Learning Input Distributions for Grammar-Based Test Generation. *IEEE Transactions on Software Engineering* (2020).
- 1256 [23] Michal Zalewski. 2018. AFL quick start guide. http://lcamtuf.coredump.cx/afl/QuickStartGuide.txt.
- 1257 1258 1259
- 1239
- 1260
- 1261
- 1262 1263
- 1265
- 1265
- 1266

- 1269
- 1270
- 1270
- 1271
- 1272
- 1273
- 1274